

DIAGNOSTIC LABORATORY OF OKLAHOMA

# Addendum

 $\bullet \bullet \bullet \bullet \bullet \bullet$ 



# Addendum

# With DLO, you're good to GO

DLO's primary focus is to make sure that our clients have the most up-to-date information and tools needed to provide the best care for the patients.

### About this section

This section will provide additional information which is more likely to be updated or changed. Pages include:

Glossary of acronyms and common laboratory terms

Certifications

Sample DLO Requisitions

Listing of commonly used CPT Codes

**DLO Patient Service Center listing** 

**DLO Supply Request Form** 

DEMAND SERVICE ACCURACY QUALITY DLO

# Glossary of Terms

### Acronyms

### Commonly used by DLO

ABN	Advance Beneficiary Notice
AWN	Advance Written Notice
CAP	College of American Pathologists
CLIA	Clinical Laboratory Improvement Amendments
CPT	Current Procedural Terminology
DX	Diagnosis
EHR	Electronic Health Records
EMR	Electronic Medical Records
ICD	International Classification of Disease
LIS	Laboratory Information System
MLCP	Medicare Limited Coverage Policies
PSC	Patient Service Center
RSR	Route Service Representative
TIQ	Test In Question
TNP	Test Not Performed
VTG	Virtual Test Guide

### Clinical

BAL	Bronchial Alveolar Lavage
C&S	Culture and Sensitivity
CSF	Cerebrospinal Fluid
DFA	Direct Fluorescent Antibody
EDTA	Ethylenediaminetetraacetic acid
EIA	Enzyme Immunoassay
HIV	Human Immunodeficiency Virus
HPV	Human Papilloma Virus
HSV	Herpes Simplex Virus
MIF	Merthiolate Iodine Formalin
NP	Nasopharyngeal
PCR	Polymerase Chain Reaction
PDM	Prescription Drug Monitoring
SAF	Sodium Acetate Formalin
ТМА	Transcription Medicated Amplification
WHP	Women's Health Panel
V-C-M	Virus, Chlamydia, Mycoplasma
Zn-PVA	Zinc-Polyvinyl alcohol



specialties/subspecialties you are certified to perform and their effective date:

LAB CERTIFICATION (CODE) BACTERIOLOGY (110)	EFFECTIVE DATE 10/30/2000
MYCOBACTERIOLOGY (115)	10/30/2000
MYCOLOGY (120)	10/30/2000
PARASITOLOGY (130)	10/30/2000
VIROLOGY (140)	10/30/2000
SYPHILIS SEROLOGY (210)	10/30/2000
GENERAL IMMUNOLOGY (220)	10/30/2000
ROUTINE CHEMISTRY (310)	10/30/2000
URINALYSIS (320)	10/30/2000
ENDOCRINOLOGY (330)	10/30/2000
TOXICOLOGY (340)	10/30/2000
HEMATOLOGY (400)	10/30/2000
ABO & RH GROUP (510)	10/30/2000

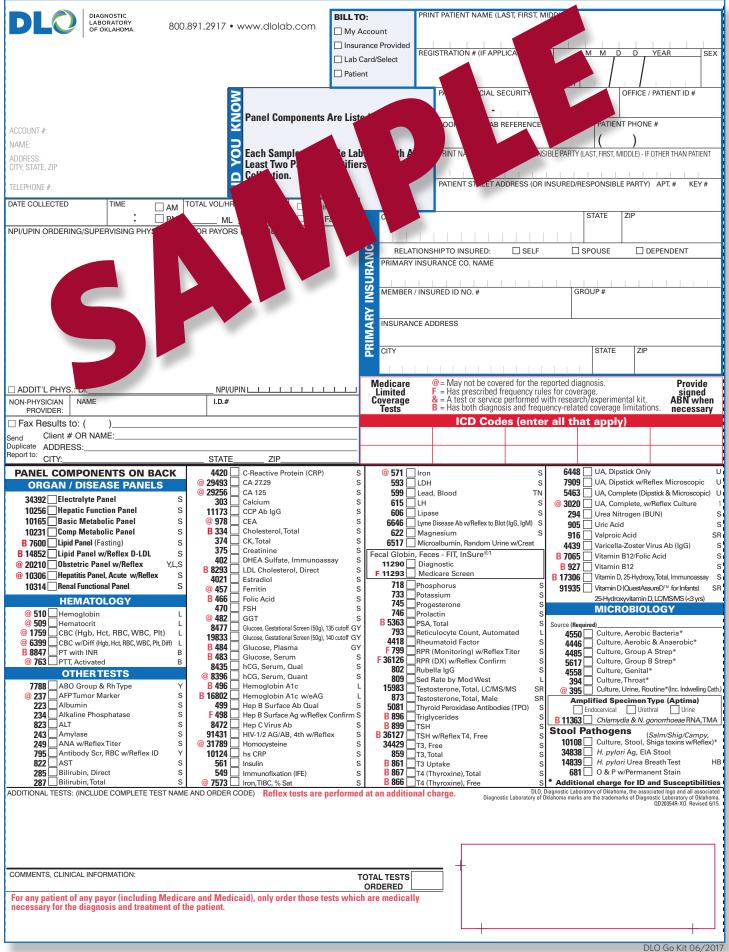
#### LAB CERTIFICATION (CODE) ANTIBODY NON-TRANSFUSION (530)

**EFFECTIVE DATE** 10/30/2000

FOR MORE INFORMATION ABOUT CLIA, VISIT OUR WEBSITE AT WWW.CMS.GOV/CLIA OR CONTACT YOUR LOCAL STATE AGENCY. PLEASE SEE THE REVERSE FOR YOUR STATE AGENCY'S ADDRESS AND PHONE NUMBER. PLEASE CONTACT YOUR STATE AGENCY FOR ANY CHANGES TO YOUR CURRENT CERTIFICATE.

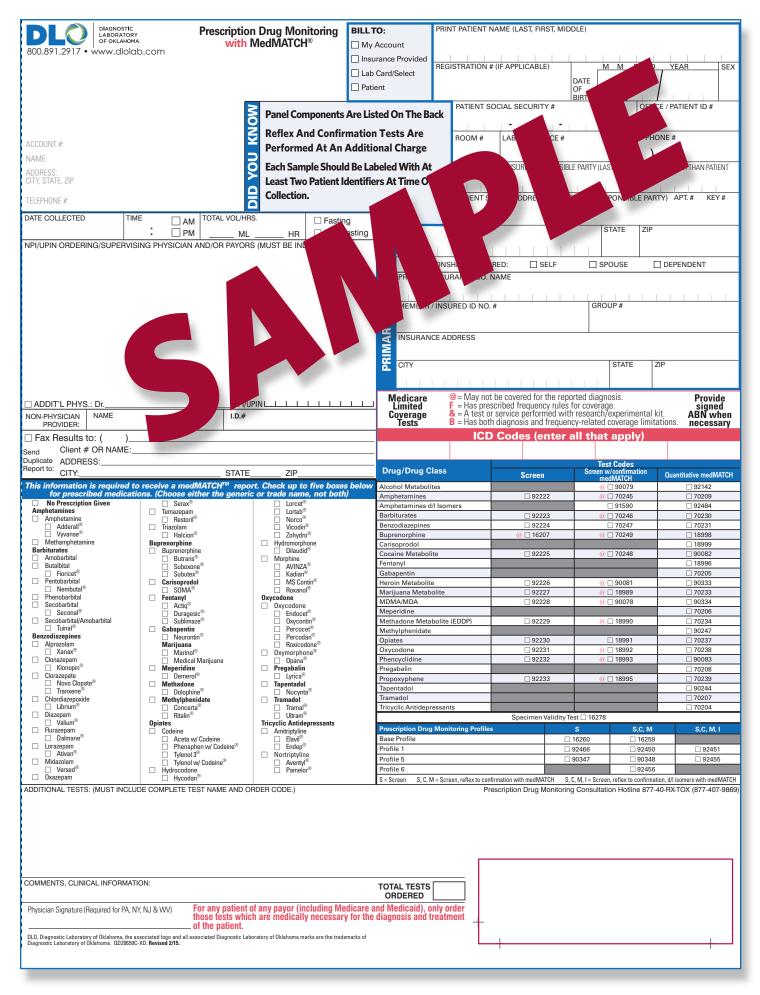
Z	The College of American Pathologists certifies that the laboratory named below <b>Diagnostic Laboratory of Oklahoma</b> Main Laboratory Oklahoma City, Oklahoma	Madhusudan G. Rao, MD CAP Number: 7089301 AU-ID: 1343467 CLIA Number: 37D0960030	has met all applicable standards for accreditation and is hereby accredited by the College of American Pathologists' Laboratory Accreditation Program. Reinspection should occur prior to February 28, 2019 to maintain accreditation.	Accreditation does not automatically survive a change in director, ownership, or location and assumes that all interim requirements are met.	Chair, Commission on Laboratory Accreditation President, College of American Pathologists
COLLEGE of AMERICAN	ACCREDITED COLLEGE of AMERICAN PATHOLOGISTS				

# **DLO Requisition Samples**

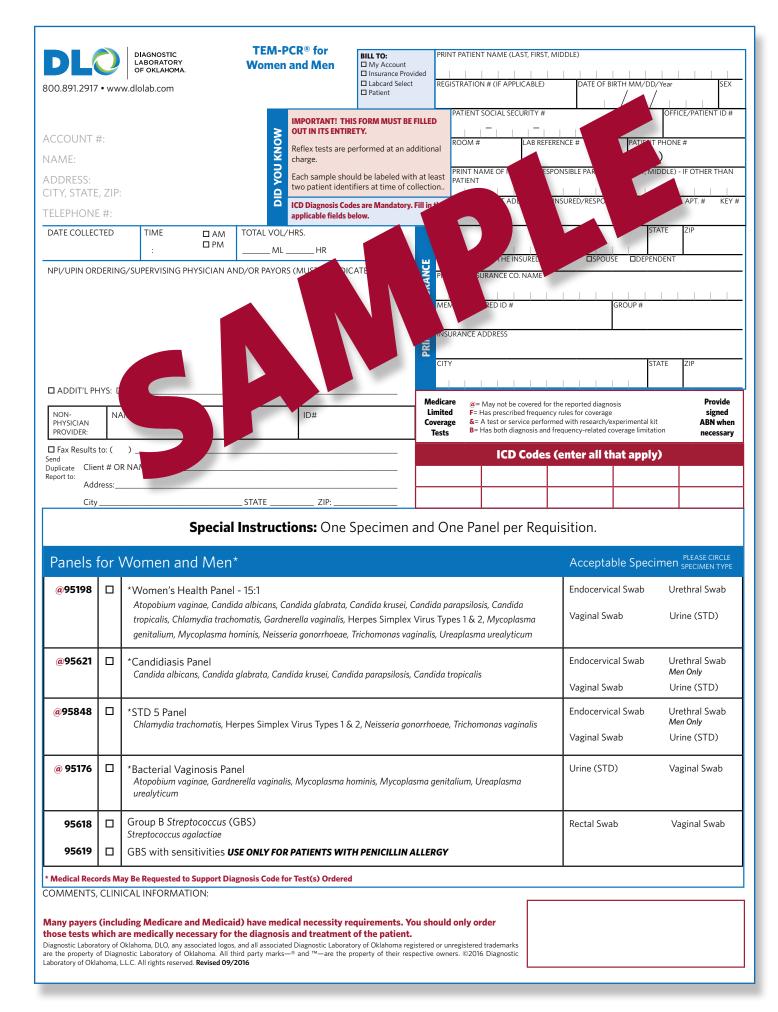


DLO	DIAGNOSTIC LABORATORY OF OKLAHOMA. V	800.891.2917 www.dlolab.com	CYTOLOGY REQUEST	BILL TO MATERNT MATERNT MATERNA MALECARE	REGISTR		DDLE) DATE D YEAR SEX DEFENSIVE TO # OFFENSIVE #	
ACCOUNT #:		KNOV	Reflex Tests Are Perfo An Additional Charge		PRIME	V(RED/). E PART	AN PATIENT	
NAME: ADDRESS: CITY, STATE, ZIP TELEPHONE #:		UOY GIQ	Each Sample Should With At Least Two Pa At Time Of Collection	Be Late ed ifiers	TNT	ST TRES UP	IED/P PON. (Y) APT. # KEY#	
DATE COLLECTED	JPERVISING PHYSICI	AN AND/OF RS (A	AUST BE				SUFFIX STATE	
				MEMBER		D TO INSURED: SELF ICE CO. NAME	GROUP #	
							STATE ZIP	
ADDIT'L PHYS.: Dr	2	NPI/UPIN		Medicare		EMPLOYER # May not be covered for the re Has prescribed frequency rul	INSURED SOCIAL SECURITY # (if not patient)	
NON-PHYSICIAN NAME PROVIDER: NAME	E	I.D.#		Limited Coverage Tests	& = / B =	A test or service performed v Has both diagnosis and frequ	es for coverage. vith research/experimental kit. ency-related coverage limitations. necessary er all that apply)	
Send Client # OR N	AME:			_				
Duplicate ADDRESS: Report to: CITY:		STATE	ZIP	_				
Thin Pron® and Anti	ima HPV® mRNA							
ThinPrep w/Imaging		ThinPrep w/Imagi	<sup>®</sup> and HPV DNA ng		Path w/l	nd HPV DNA maging	Out of the Vial Testing 11361 B Chlamydia trachomatis (CT)	
		ThinPrep w/Imagi 58315 🗌 F Pap	ng		Path w/l	maging	11361 🔲 B Chlamydia trachomatis (CT) 11362 🗌 B Neisseria gonorrhoeae (NG)	
ThinPrep w/Imaging		ThinPrep w/Imagi 58315 🗌 F Pap		Sure Path         Sure           14471 F         18810	Pathw/li	maging	11361 🔲 B Chlamydia trachomatis (CT)	
ThinPrep w/Imaging           58315         F           90934         F           Pap, reflex (ages 21 a)           90933         F           Pap & HP	x HPV, if ASCUS and over) V	ThinPrep w/Imagi           58315         F           58316         F           58317         Pap	ng reflex HPV if ASCUS 21 and over) & HPV	Sure Path         Sure           14471 F         18810	Path w/lı ) ☐ F Par ☐ F Par <i>(ag</i> } ☐ F Par	maging o b, reflex HPV, if ASCUS les 21 and over) o & HPV	11361       B Chlamydia trachomatis (CT)         11362       B Neisseria gonorrhoeae (NG)         11363       B CT/NG         90521       Trichomonas vaginalis         90887       Aptima HPV mRNA (ThinPrep only)	
ThinPrep w/Imaging 58315 F Pap 90934 F Pap, refle (ages 21 i 90933 F Pap & HP (cotesting)	x HPV, if ASCUS and over) V g for ages 30-65)	ThinPrep w/Imagi           58315         F         Pap           58316         F         Pap, 1           58317         Pap 8         (cotes)	ng reflex HPV if ASCUS 21 and over) k HPV sting for ages 30-65)	Sure Path         Sure           14471 F         18810           14499 F         18811	Path         w/li           F         F         Pap           F         F         Pap           (ag)         F         Pap           Coord         F         Pap           (ag)         F         Pap           (co)         F         Pap           (co)         F         Pap	maging b), reflex HPV, if ASCUS les 21 and over) b & HPV testing for ages 30-65) b & HPV, CT/NG	11361       B Chlamydia trachomatis (CT)         11362       B Neisseria gonorrhoeae (NG)         11363       B CT/NG         90521       Trichomonas vaginalis         90887       Aptima HPV mRNA (ThinPrep only)         90942       Aptima HPV mRNA, reflex genotyping 16,18/45 (ThinPrep only)	
ThinPrep w/Imaging           58315         F         Pap           90934         F         Pap, refler (ages 21 a)           90933         F         Pap & HP (cotesting)           91339         B         Pap & HP (cotesting)           91414         F         Pap & HP	x HPV, if ASCUS and over) V g for ages 30-65) V, CT/NG g with STI risks)	ThinPrep w/Imagi           58315         F           58316         F           58317         Pap 8 (cotes)           16772         B           Pap 8         (cotes)           16308         F	ng reflex HPV if ASCUS 21 and over) k HPV sting for ages 30-65) k HPV, CT/NG sting with STI risks) k HPV, reflex genotyping	Sure Path         Sure           14471 F         18810           14499 F         18811           15095 F         18813           16770 B         18828	Path         w/li <td <td<="" td=""><td>maging b, reflex HPV, if ASCUS es 21 and over) b &amp; HPV testing for ages 30-65) b &amp; HPV, CT/NG testing with STI risks) b &amp; HPV, reflex genotyping</td><td>11361       B Chlamydia trachomatis (CT)         11362       B Neisseria gonorrhoeae (NG)         11363       B CT/NG         90521       Trichomonas vaginalis         90887       Aptima HPV mRNA (ThinPrep only)         90942       Aptima HPV mRNA, reflex genotyping 16,18/45 (ThinPrep only)         31532       HPV DNA</td></td>	<td>maging b, reflex HPV, if ASCUS es 21 and over) b &amp; HPV testing for ages 30-65) b &amp; HPV, CT/NG testing with STI risks) b &amp; HPV, reflex genotyping</td> <td>11361       B Chlamydia trachomatis (CT)         11362       B Neisseria gonorrhoeae (NG)         11363       B CT/NG         90521       Trichomonas vaginalis         90887       Aptima HPV mRNA (ThinPrep only)         90942       Aptima HPV mRNA, reflex genotyping 16,18/45 (ThinPrep only)         31532       HPV DNA</td>	maging b, reflex HPV, if ASCUS es 21 and over) b & HPV testing for ages 30-65) b & HPV, CT/NG testing with STI risks) b & HPV, reflex genotyping	11361       B Chlamydia trachomatis (CT)         11362       B Neisseria gonorrhoeae (NG)         11363       B CT/NG         90521       Trichomonas vaginalis         90887       Aptima HPV mRNA (ThinPrep only)         90942       Aptima HPV mRNA, reflex genotyping 16,18/45 (ThinPrep only)         31532       HPV DNA
ThinPrep w/Imaging           58315         F           90934         F           Pap, refler (ages 21 a)           90933         F           Pap & HP (cotesting)           91339         B           Pap & HP (cotesting)           91414         F           Pap & HP (6.845)           (genotype)	x HPV, if ASCUS and over) V for ages 30-65) V, CT/NG y with STI risks) V, reflex genotyping e when Pap-, HPV+)	ThinPrep w/Imagi           58315         F         Pap           58316         F         Pap, 1           58317         Pap 8         (cotes)           16772         B         Pap 8           16308         F         Pap 8           16,008	ng reflex HPV if ASCUS 21 and over) k HPV tims for ages 30-65) k HPV, CT/NG sting with STI risks) k HPV, reflex genotyping type when Pap-, HPV+)	Sure Path         Sure           14471 F         18810           14499 F         18811           15095 F         18813           16770 B         18828           16306 F         18828	Path w/li           Image: F         Paper (ag)           Image: F         Paper (co)           Image: B         F         Paper (co)           Image: B         Paper (co)         Paper (co)	maging b, reflex HPV, if ASCUS es 21 and over) b & HPV testing for ages 30-65) b & HPV, CT/NG testing with STI risks) b & HPV, reflex genotyping	11361       B Chlamydia trachomatis (CT)         11362       B Neisseria gonorrhoeae (NG)         11363       B CT/NG         90521       Trichomonas vaginalis         90887       Aptima HPV mRNA (ThinPrep only)         90942       Aptima HPV mRNA, reflex genotyping 16,18/45 (ThinPrep only)         31532       HPV DNA         19863       HPV DNA, reflex genotyping 16,18         90569       HSV 1 & 2 DNA, real-time PCR	
ThinPrep w/Imaging           58315         F           90934         F           Pap, refler (ages 21 a)           90933         F           Pap & HP (cotesting)           91339         B           Pap & HP (cotesting)           91414         F           Pap & HP (6.845)           (genotype)	x HPV, if ASCUS and over) Y g for ages 30-65) Y, CT/NG g with STI risks) V, reflex genotyping e when Pap-, HPV+) mplified Molec	ThinPrep w/Imagi           58315         F         Pap           58316         F         Pap, 1           58317         Pap & & (cotes)           16772         B         Pap & & (cotes)           16308         F         Pap & & (geno)           cular Menu (Apti         F	ng reflex HPV if ASCUS 21 and over) k HPV sting for ages 30-65) k HPV, CT/NG sting with STI risks) k HPV, reflex genotyping type when Pap-, HPV+) ma)	Sure Path         Sure           14471 F         18810           14499 F         18811           15095 F         18813           16770 B         18828           16306 F         18828           SOURCE:         CX	Path w/li           F         F	maging b, reflex HPV, if ASCUS es 21 and over) b & HPV testing for ages 30-65) b & HPV, CT/NG testing with STI risks) b & HPV, reflex genotyping 18 notype when Pap-, HPV+)	11361       B Chlamydia trachomatis (CT)         11362       B Neisseria gonorrhoeae (NG)         11363       B CT/NG         90521       Trichomonas vaginalis         90887       Aptima HPV mRNA (ThinPrep only)         90942       Aptima HPV mRNA, reflex genotyping 16,18/45 (ThinPrep only)         31532       HPV DNA         19863       HPV DNA, reflex genotyping 16,18         90569       HSV 1 & 2 DNA, real-time PCR         CLINICAL HISTORY as applicable for Pap screening:	
ThinPrep w/Imaging           58315         F         Pap           90934         F         Pap, reflet (ages 21 a)           90933         F         Pap & HP (cotesting)           91339         B         Pap & HP (cotesting)           91414         F         Pap & HP (cotesting)           91414         F         Pap & HP (cotesting)           9141363         Chlamyot (cotesting)           91414         T         Pap & HP (cotesting)           91414         T         Pap & HP (cotesting)           91415         Genotype         A           B         11363         Chlamyot (cotesting)           91550         Trichorm         Trichorm	x HPV, if ASCUS and over) V g for ages 30-65) V, CT/NG g with STI risks) V, reflex genotyping e when Pap-, HPV+) <b>mplified Molec</b> dia & Gonorrhoe oniasis vaginalis	ThinPrep w/Imagi           58315         F         Pap           58316         F         Pap, 1           58317         Pap & & (cotes)           16772         B         Pap & & (cotes)           16308         F         Pap & & (geno)           cular Menu (Apti         F	ng reflex HPV if ASCUS 21 and over) k HPV sting for ages 30-65) k HPV, CT/NG sting with STI risks) k HPV, reflex genotyping type when Pap-, HPV+) ma) Swab®)	Sure Path         Sure           14471 F         18810           14499 F         18811           15095 F         18813           16770 B         18828           16306 F         18828           SOURCE:         CX           CX         C           ECC         e	Path w/li F Pap F Pap (ag F Pap (co B B Pap (co F Pap 16, (ge ervix ndocervix	maging b, reflex HPV, if ASCUS es 21 and over) b & HPV testing for ages 30-65) b & HPV, CT/NG testing with STI risks) b & HPV, reflex genotyping 18 notype when Pap-, HPV+)	11361       B Chlamydia trachomatis (CT)         11362       B Neisseria gonorrhoeae (NG)         11363       B CT/NG         90521       Trichomonas vaginalis         90887       Aptima HPV mRNA (ThinPrep only)         90942       Aptima HPV mRNA, reflex genotyping 16,18/45 (ThinPrep only)         31532       HPV DNA         19863       HPV DNA, reflex genotyping 16,18         90569       HSV 1 & 2 DNA, real-time PCR         CLINICAL HISTORY as applicable for Pap screening: MT7       no Pap within last 7 yrs A B HR HPV or abnl Pap Hx/Rx	
ThinPrep w/Imaging           58315         F           90934         F           Pap, refle (ages 21 a)           90933         F           Pap & HP (cotesting)           91339         B           Pap & HP (cotesting)           91414         F           Pap & HP           91414         F           Pap & HP           11363         Chlamyo 19550           90570         SureSwi (@) 16494           901570         SureSwi	x HPV, if ASCUS and over) Y g for ages 30-65) Y, CT/NG g with STI risks) V, reflex genotyping e when Pap-, HPV+) mplified Molect dia & Gonorrhoet oniasis vaginalis ab® HSV 1&2 ab® Candidiasis,	ThinPrep w/Imagi 58315 F Pap 58316 F Pap, 1 58317 Pap 8 (cotes) 16772 B Pap 8 (cotes) 16772 B Pap 8 (cotes) 16308 F Pap 8 (cotes) 16308 F Pap 8 (geno cular Menu (Apti ae (urine and Sures) PCR	ng reflex HPV if ASCUS 21 and over) k HPV sting for ages 30-65) k HPV, CT/NG sting with STI risks) k HPV, reflex genotyping type when Pap-, HPV+) ma) Swab®)	Sure Path         Sure           14471 F         18810           14499 F         18811           15095 F         18813           16770 B         18828           16306 F         18828           SOURCE:         CX	Path w/li F Pap F Pap (ag F Pap (co B B Pap (co F Pap 16, (ge ervix ndocervix	maging b, reflex HPV, if ASCUS es 21 and over) b & HPV testing for ages 30-65) b & HPV, CT/NG testing with STI risks) b & HPV, reflex genotyping 18 notype when Pap-, HPV+)	11361       B Chlamydia trachomatis (CT)         11362       B Neisseria gonorrhoeae (NG)         11363       B CT/NG         90521       Trichomonas vaginalis         90887       Aptima HPV mRNA (ThinPrep only)         90942       Aptima HPV mRNA, reflex genotyping 16,18/45 (ThinPrep only)         31532       HPV DNA         19863       HPV DNA, reflex genotyping 16,18         90569       HSV 1 & 2 DNA, real-time PCR         CLINICAL HISTORY as applicable for Pap screening: MT7       no Pap within last 7 yrs AB         MB       HR HPV or abnl Pap Hx/Rx ABB         Abnormal bleeding (postcoital, postmenopausal)	
ThinPrep w/Imaging           58315         F         Pap           90934         F         Pap, refle: (ages 21 a)           90933         F         Pap & HP (cotesting)           91339         B         Pap & HP (cotesting)           91414         F         Pap & HP (cotesting)           91414         F         Pap & HP (cotesting)           91415         Genotype           A         A           B         11363         Chlamyot 19550           Trichom 90570         SureSwi 16898         SureSwi 9           16898         SureSwi 9           08         15509         SureSwi	x HPV, if ASCUS and over) V g for ages 30-65) V, CT/NG g with STI risks) V, reflex genotyping e when Pap-, HPV+) <b>mplified Moleo</b> dia & Gonorrhoe oniasis vaginalis ab® HSV 1&2 ab® Candidiasis, ab® Bacterial Vag ab® acterial Vag	ThinPrep w/Imagi 58315 ☐ F Pap 58316 ☐ F Pap, 1 58317 ☐ Pap & (cotes) 16772 ☐ B Pap & (cotes) 16772 ☐ B Pap & (cotes) 16308 ☐ F Pap & 16,18 (geno) sular Menu (Apti) ae (urine and SureSo PCR ginosis◆ ginitis◆	ng reflex HPV if ASCUS 21 and over) k HPV sting for ages 30-65) k HPV, CT/NG sting with STI risks) k HPV, reflex genotyping type when Pap-, HPV+) ma) Swab®)	Sure Path         Sure           14471 F         18810           14499 F         18811           15095 F         18813           16770 B         18828           16306 F         18828           SOURCE:         CX           CX         CI           ECC         e           VG         v           LMP            PM<_postmet	Path w/li ) F Pap F Pap (ag B F Pap (co B B Pap (co B P F Pap 16, (ge ervix ndocervix agina /	maging b), reflex HPV, if ASCUS les 21 and over) b & HPV testing for ages 30-65) b & HPV, CT/NG testing with STI risks) b & HPV, reflex genotyping 18 notype when Pap-, HPV+)	11361       B Chlamydia trachomatis (CT)         11362       B Neisseria gonorrhoeae (NG)         11363       B CT/NG         90521       Trichomonas vaginalis         90887       Aptima HPV mRNA (ThinPrep only)         90942       Aptima HPV mRNA, reflex genotyping 16,18/45 (ThinPrep only)         31532       HPV DNA         19863       HPV DNA, reflex genotyping 16,18         90569       HSV 1 & 2 DNA, real-time PCR         CLINICAL HISTORY as applicable for Pap screening: MT7       no Pap within last 7 yrs         AB       HR HPV or abnI Pap Hx/Rx         ABB       abnormal bleeding (postcoital, postmenopausal)         HO       hormones (HRT, BCP, Depo)         FHX       personal/family Hx GYN CA	
ThinPrep w/Imaging           58315         F         Pap           90934         F         Pap, reflet (ages 21 a)           90933         F         Pap & HP           91339         B         Pap & HP (cotesting)           91414         F         Pap & HP (cotesting)           91414         F         Pap & HP (cotesting)           91415         Chlamyot (genotype)           A         A           B         11363         Chlamyot (genotype)           A         SureSwa           (@ 16494         SureSwa           (@ 16494         SureSwa           16898         SureSwa	x HPV, if ASCUS and over) V for ages 30-65) V, CT/NG g with STI risks) V, reflex genotyping e when Pap-, HPV+) mplified Molec dia & Gonorrhoe oniasis vaginalis ab® HSV 1&2 ab® Candidiasis, ab® Bacterial Vag ab® Vaginosis/Va ab® Vaginosis/Va	ThinPrep w/Imagi 58315 ☐ F Pap, 58316 ☐ F Pap, 58317 ☐ Pap 8 (cotes) 16772 ☐ B Pap 8 16772 ☐ B Pap 8 16772 ☐ B Pap 8 16308 ☐ F Pap 8	ng reflex HPV if ASCUS 21 and over) k HPV sting for ages 30-65) k HPV, CT/NG sting with STI risks) k HPV, reflex genotyping type when Pap-, HPV+) ma) Swab®)	Sure Path         Sure           14471 F         18810           14499 F         18811           15095 F         18813           16770 B         18828           16306 F         18828           SOURCE:         CX           CX         CC           ECC         e           VG         v           LMP            PM         postmer           PG         pregna	Path w/li ) F Pap (ag ) F Pap (co ) B Pap (co ) F Pap 16, (ge ervix ndocervix agina / enopausal, nt	maging b), reflex HPV, if ASCUS les 21 and over) b & HPV testing for ages 30-65) b & HPV, CT/NG testing with STI risks) b & HPV, reflex genotyping 18 notype when Pap-, HPV+)	11361       B Chlamydia trachomatis (CT)         11362       B Neisseria gonorrhoeae (NG)         11363       B CT/NG         90521       Trichomonas vaginalis         90827       Aptima HPV mRNA (ThinPrep only)         90942       Aptima HPV mRNA, reflex genotyping 16,18/45 (ThinPrep only)         31532       HPV DNA         19863       HPV DNA         19863       HPV DNA, reflex genotyping 16,18         90569       HSV 1 & 2 DNA, real-time PCR         CLINICAL HISTORY       as applicable for Pap screening: MT7 in o Pap within 1ast 7 yrs AB HR HPV or abnl Pap Hx/Rx         ABB       abnormal bleeding (postcoital, postmenopausal)         HO       hormones (HRT, BCP, Depo)         FHX       pelvic radiation HYT         HY       cervix surgically removed	
ThinPrep w/Imaging           58315         F         Pap           90934         F         Pap, refle           90933         F         Pap & HP           90333         F         Pap & HP           91339         B         Pap & HP           91339         B         Pap & HP           91414         F         Pap & HP           16,18/45         Genotype           Al         B         11363           B         11363         Chlamyd           90570         SureSwi         6           9         16494         SureSwi           0         15509         SureSwi           @         15509         SureSwi           @         17333         SureSwi           @         91475         SureSwi           @         91477         SureSwi	x HPV, if ASCUS and over) Y g for ages 30-65) V, CT/NG g with STI risks) V, reflex genotyping e when Pap-, HPV+) mplified Molec dia & Gonorrhoe oniasis vaginalis ab® HSV 1&2 ab® Candidiasis, ab® Bacterial Vag ab® Vaginosis/Va ab® Vaginosis/Va ab® Mycoplasma ab® Mycoplasma	ThinPrep w/Imagi 58315  F Pap 58316  F Pap, 1 58316  F Pap, 2 58317  Pap & Cotes 16772  B Pap & Cotes 16772  B Pap & Cotes 16772  B Pap & Cotes 16308  F Pap & Cotes 16	ng reflex HPV if ASCUS 21 and over) & HPV sting for ages 30-65) & HPV, CT/NG sting with STI risks) & HPV, reflex genotyping type when Pap-, HPV+) ma) SWab®) wab®)	Sure Path         Sure           14471 F         18810           14499 F         18811           15095 F         18813           16770 B         18826           16306 F         18826           SOURCE:         CX           CX         CI           ECC         e           VG         V           LMP        /           PM         postmer           PG         pregna           PP         postpati           IUC         IUD	Path w/li D F Pap F Pap (ag) B F Pap (co) B Pap (co)	maging b), reflex HPV, if ASCUS les 21 and over) b & HPV testing for ages 30-65) b & HPV, CT/NG testing with STI risks) b & HPV, reflex genotyping 18 notype when Pap-, HPV+)	11361       B Chlamydia trachomatis (CT)         11362       B Neisseria gonorrhoeae (NG)         11363       B CT/NG         90521       Trichomonas vaginalis         90887       Aptima HPV mRNA (ThinPrep only)         90942       Aptima HPV mRNA, reflex genotyping 16,18/45 (ThinPrep only)         31532       HPV DNA         19863       HPV DNA, reflex genotyping 16,18         90569       HSV 1 & 2 DNA, real-time PCR         CLINICAL HISTORY as applicable for Pap screening: MT7       no Pap within last 7 yrs         AB       B Abnormal bleeding (postcoital, postmenopausal)         HO       hormones (HRT, BCP, Depo)         FHX       personal/family Hx GYN CA XR	
ThinPrep w/Imaging           58315         F           90934         F           90933         F           Pap, refle         (ages 21 a)           90933         F           Pap & HP         (cotesting)           91339         B           Pap & HP         (cotesting)           91414         F           Pap & HP         (cotesting)           91414         F           Pap & HP         (cotesting)           91414         F           Pap & HP         (cotesting)           9150         Trichorm           90570         SureSwi           (6898)         SureSwi           (16898)         SureSwi           (8) 15509         SureSwi           (8) 1475         SureSwi	x HPV, if ASCUS and over) Y g for ages 30-65) V, CT/NG g with STI risks) V, reflex genotyping e when Pap-, HPV+) mplified Molec oniasis vaginalis ab® HSV 1&2 ab® Candidiasis, ab® Bacterial Vag ab® Vaginosis/Va ab® Vaginosis/Va ab® Mycoplasma ab® Mycoplasma	ThinPrep w/Imagi 58315  F Pap 58316  F Pap, 1 58316  F Pap, 2 (cotes) 16772  B Pap & (cotes) 16772  B Pap & (cote	ng reflex HPV if ASCUS 21 and over) & HPV sting for ages 30-65) & HPV, CT/NG sting with STI risks) & HPV, reflex genotyping type when Pap-, HPV+) ma) SWab®) wab®)	Sure Path         Sure           14471 F         18810           14499 F         18811           15095 F         18813           16770 B         18828           16306 F         18828           SOURCE:         CX           CX         C           ECC         e           VG         V           LMP            PM         postme           PG         pregna           PP         postpat	Path w/li Path w/li F Pap (ag F Pap (co B P Pap (co B P Pap (co F Pap 16, (ge ervix mdocervix agina /modocervix agina /modocervix agina /modocervix sy	maging b), reflex HPV, if ASCUS les 21 and over) b & HPV testing for ages 30-65) b & HPV, CT/NG testing with STI risks) b & HPV, reflex genotyping 18 notype when Pap-, HPV+)	11361       B Chlamydia trachomatis (CT)         11362       B Neisseria gonorrhoeae (NG)         11363       B CT/NG         90521       Trichomonas vaginalis         90887       Aptima HPV mRNA (ThinPrep only)         9042       Aptima HPV mRNA, reflex genotyping 16,18/45 (ThinPrep only)         31532       HPV DNA         19863       HPV DNA, reflex genotyping 16,18         90569       HSV 1 & 2 DNA, real-time PCR         CLINICAL HISTORY as applicable for Pap screening: MT7       no Pap within last 7 yrs         AB       HR HPV or abnl Pap Hx/Rx         ABB       abnormal bleeding (postcoital, postmenopausal)         HO       hormones (HRT, BCP, Depc)         FHX       personal/family Hx GYN CA XR         Pelvic radiation       HYT         HYT       cervix surgically removed OHR	
ThinPrep w/Imaging           58315         F           90934         F           90933         F           Pap, refle: (ages 21 a)           90933         F           Pap & HP           91339         B           Pap & HP           (cotesting)           91414         F           F         Pap & HP           (cotesting)           91414         F           Pap & HP           (cotesting)           91414         F           Pap & HP           (cotesting)           91414           F         Pap & HP           (cotesting)           91500         Trichom           90570         SureSwi           @ 16494         SureSwi           @ 15509         SureSwi           @ 1733         SureSwi           @ 91477         SureSwi           @ 91474         SureSwi           @ 91474         SureSwi	x HPV, if ASCUS and over) Y g for ages 30-65) V, CT/NG g with STI risks) V, reflex genotyping e when Pap-, HPV+) mplified Molec oniasis vaginalis ab® HSV 1&2 ab® Candidiasis, ab® Bacterial Vag ab® Vaginosis/Va ab® Vaginosis/Va ab® Mycoplasma ab® Mycoplasma	ThinPrep w/Imagi 58315  F Pap 58316  F Pap, 1 58316  F Pap, 2 (cotes) 16772  B Pap & (cotes) 16772  B Pap & (cote	ng reflex HPV if ASCUS 21 and over) & HPV string for ages 30-65) & HPV, Cr/NG string with STI risks) & HPV, reflex genotyping type when Pap-, HPV+) ma) 2Swab®) wab®) el PCR for Description of Panels	Sure Path         Sure           14471 F         18810           14499 F         18811           15095 F         18812           16770 B         18828           16306 F         18828           SOURCE:         CX           CX         C           VG         V           PM         postmer           PG         pregna           PP         postpati           IUC         IUD           prev. Pay/Biop	Path w/li Path w/li F Pap (ag F Pap (co B P Pap (co B P Pap (co F Pap 16, (ge ervix mdocervix agina /modocervix agina /modocervix agina /modocervix sy	maging b), reflex HPV, if ASCUS les 21 and over) b & HPV testing for ages 30-65) b & HPV, CT/NG testing with STI risks) b & HPV, reflex genotyping 18 notype when Pap-, HPV+)	11361       B Chlamydia trachomatis (CT)         11362       B Neisseria gonorrhoeae (NG)         11363       B CT/NG         90521       Trichomonas vaginalis         90887       Aptima HPV mRNA (ThinPrep only)         9042       Aptima HPV mRNA, reflex genotyping 16,18/45 (ThinPrep only)         31532       HPV DNA         19863       HPV DNA, reflex genotyping 16,18         90569       HSV 1 & 2 DNA, real-time PCR         CLINICAL HISTORY as applicable for Pap screening: MT7       no Pap within last 7 yrs         AB       HR HPV or abnl Pap Hx/Rx         ABB       abnormal bleeding (postcoital, postmenopausal)         HO       hormones (HRT, BCP, Depc)         FHX       personal/family Hx GYN CA XR         Pelvic radiation       HYT         HYT       cervix surgically removed OHR	
ThinPrep w/Imaging           58315         F           90934         F           90933         F           Pap, refle: (ages 21 a)           90933         F           Pap & HP           91339         B           Pap & HP           (cotesting)           91414         F           F         Pap & HP           (cotesting)           91414         F           Pap & HP           (cotesting)           91414         F           Pap & HP           (cotesting)           91414           F         Pap & HP           (cotesting)           91500         Trichom           90570         SureSwi           @ 16494         SureSwi           @ 15509         SureSwi           @ 1733         SureSwi           @ 91477         SureSwi           @ 91474         SureSwi           @ 91474         SureSwi	x HPV, if ASCUS and over) Y g for ages 30-65) V, CT/NG g with STI risks) V, reflex genotyping e when Pap-, HPV+) mplified Molec oniasis vaginalis ab® HSV 1&2 ab® Candidiasis, ab® Bacterial Vag ab® Vaginosis/Va ab® Vaginosis/Va ab® Mycoplasma ab® Mycoplasma	ThinPrep w/Imagi         58315       F         58316       F         58317       Pap 8         6000       Raps 8         16772       B         B       Pap 8         (cotes)       16772         16308       F         Pap 8       (cotes)         16308       F         Pap 8       (geno)         cular Menu (Aptiliae (urine and Sures))       (geno)         pCR       ginitis         ginitis <plus< td="">       a genitalium PCR         a/Ureaplasma Panea       hominis PCR         spp.       • See Back</plus<>	ng reflex HPV if ASCUS 21 and over) & HPV string for ages 30-65) & HPV, Cr/NG string with STI risks) & HPV, reflex genotyping type when Pap-, HPV+) ma) 2Swab®) wab®) el PCR for Description of Panels	Sure Path         Sure           14471 F         18810           14499 F         18811           15095 F         18812           16770 B         18828           16306 F         18828           SOURCE:         CX           CX         C           VG         V           PM         postmer           PG         pregna           PP         postpati           IUC         IUD           prev. Pay/Biop	Path w/li Path w/li F Pap (ag F Pap (co B P Pap (co B P Pap (co F Pap 16, (ge ervix mdocervix agina /modocervix agina /modocervix agina /modocervix sy	maging b), reflex HPV, if ASCUS les 21 and over) b & HPV testing for ages 30-65) b & HPV, CT/NG testing with STI risks) b & HPV, reflex genotyping 18 notype when Pap-, HPV+)	11361       B Chlamydia trachomatis (CT)         11362       B Neisseria gonorrhoeae (NG)         11363       B CT/NG         90521       Trichomonas vaginalis         90887       Aptima HPV mRNA (ThinPrep only)         9042       Aptima HPV mRNA, reflex genotyping 16,18/45 (ThinPrep only)         31532       HPV DNA         19863       HPV DNA, reflex genotyping 16,18         90569       HSV 1 & 2 DNA, real-time PCR         CLINICAL HISTORY as applicable for Pap screening: MT7       no Pap within last 7 yrs         AB       HR HPV or abnl Pap Hx/Rx         ABB       abnormal bleeding (postcoital, postmenopausal)         HO       hormones (HRT, BCP, Depc)         FHX       personal/family Hx GYN CA XR         Pelvic radiation       HYT         HYT       cervix surgically removed OHR	
ThinPrep w/Imaging           58315         F           90934         F           90933         F           Pap, refle: (ages 21 a)           90933         F           Pap & HP           91339         B           Pap & HP           (cotesting)           91414         F           F         Pap & HP           (cotesting)           91414         F           Pap & HP           (cotesting)           91414         F           Pap & HP           (cotesting)           91414           F         Pap & HP           (cotesting)           91500         Trichom           90570         SureSwi           @ 16494         SureSwi           @ 15509         SureSwi           @ 1733         SureSwi           @ 91477         SureSwi           @ 91474         SureSwi           @ 91474         SureSwi	x HPV, if ASCUS and over) Y g for ages 30-65) V, CT/NG g with STI risks) V, reflex genotyping e when Pap-, HPV+) mplified Molec oniasis vaginalis ab® HSV 1&2 ab® Candidiasis, ab® Bacterial Vag ab® Vaginosis/Va ab® Vaginosis/Va ab® Mycoplasma ab® Mycoplasma	ThinPrep w/Imagi         58315       F         58316       F         58317       Pap 8         6000       Raps 8         16772       B         B       Pap 8         (cotes)       16772         16308       F         Pap 8       (cotes)         16308       F         Pap 8       (geno)         cular Menu (Aptiliae (urine and Sures))       (geno)         pCR       ginitis         ginitis <plus< td="">       a genitalium PCR         a/Ureaplasma Panea       hominis PCR         spp.       • See Back</plus<>	ng reflex HPV if ASCUS 21 and over) & HPV string for ages 30-65) & HPV, Cr/NG string with STI risks) & HPV, reflex genotyping type when Pap-, HPV+) ma) 2Swab®) wab®) el PCR for Description of Panels	Sure Path         Sure           14471 F         18810           14499 F         18811           15095 F         18812           16770 B         18828           16306 F         18828           SOURCE:         CX           CX         C           VG         V           PM         postmer           PG         pregna           PP         postpati           IUC         IUD           prev. Pay/Biop	Path w/li Path w/li F Pap (ag F Pap (co B P Pap (co B P Pap (co F Pap 16, (ge ervix mdocervix agina /modocervix agina /modocervix agina /modocervix sy	maging b), reflex HPV, if ASCUS les 21 and over) b & HPV testing for ages 30-65) b & HPV, CT/NG testing with STI risks) b & HPV, reflex genotyping 18 notype when Pap-, HPV+)	11361       B Chlamydia trachomatis (CT)         11362       B Neisseria gonorrhoeae (NG)         11363       B CT/NG         90521       Trichomonas vaginalis         90887       Aptima HPV mRNA (ThinPrep only)         9042       Aptima HPV mRNA, reflex genotyping 16,18/45 (ThinPrep only)         31532       HPV DNA         19863       HPV DNA, reflex genotyping 16,18         90569       HSV 1 & 2 DNA, real-time PCR         CLINICAL HISTORY as applicable for Pap screening: MT7       no Pap within last 7 yrs         AB       HR HPV or abnl Pap Hx/Rx         ABB       abnormal bleeding (postcoital, postmenopausal)         HO       hormones (HRT, BCP, Depc)         FHX       personal/family Hx GYN CA XR         Pelvic radiation       HYT         HYT       cervix surgically removed OHR	
ThinPrep w/Imaging           58315         F           90934         F           90933         F           Pap, refle: (ages 21 a)           90933         F           Pap & HP           91339         B           Pap & HP           (cotesting)           91414         F           F         Pap & HP           (cotesting)           91414         F           Pap & HP           (cotesting)           91414         F           Pap & HP           (cotesting)           91414           F         Pap & HP           (cotesting)           91500         Trichom           90570         SureSwi           @ 16494         SureSwi           @ 15509         SureSwi           @ 1733         SureSwi           @ 91477         SureSwi           @ 91474         SureSwi           @ 91474         SureSwi	x HPV, if ASCUS and over) Y g for ages 30-65) V, CT/NG g with STI risks) V, reflex genotyping e when Pap-, HPV+) mplified Molec oniasis vaginalis ab® HSV 1&2 ab® Candidiasis, ab® Bacterial Vag ab® Vaginosis/Va ab® Vaginosis/Va ab® Mycoplasma ab® Mycoplasma	ThinPrep w/Imagi         58315       F         58316       F         58317       Pap 8         6000       Raps 8         16772       B         B       Pap 8         (cotes)       16772         16308       F         Pap 8       (cotes)         16308       F         Pap 8       (geno)         cular Menu (Aptiliae (urine and Sures))       (geno)         pCR       ginitis         ginitis <plus< td="">       a genitalium PCR         a/Ureaplasma Panea       hominis PCR         spp.       • See Back</plus<>	ng reflex HPV if ASCUS 21 and over) & HPV string for ages 30-65) & HPV, Cr/NG string with STI risks) & HPV, reflex genotyping type when Pap-, HPV+) ma) 2Swab®) wab®) el PCR for Description of Panels	Sure Path         Sure           14471 F         18810           14499 F         18811           15095 F         18812           16770 B         18828           16306 F         18828           SOURCE:         CX           CX         C           VG         V           PM         postmer           PG         pregna           PP         postpati           IUC         IUD           prev. Pay/Biop	Path w/li Path w/li F Pap (ag F Pap (co B P Pap (co B P Pap (co F Pap 16, (ge ervix mdocervix agina /modocervix agina /modocervix agina /modocervix sy	maging b), reflex HPV, if ASCUS es 21 and over) b & HPV testing for ages 30-65) b & HPV, CT/NG testing with STI risks) b & HPV, reflex genotyping 18 notype when Pap-, HPV+) 	11361       B Chlamydia trachomatis (CT)         11362       B Neisseria gonorrhoeae (NG)         11363       B CT/NG         90521       Trichomonas vaginalis         90887       Aptima HPV mRNA (ThinPrep only)         9042       Aptima HPV mRNA, reflex genotyping 16,18/45 (ThinPrep only)         31532       HPV DNA         19863       HPV DNA, reflex genotyping 16,18         90569       HSV 1 & 2 DNA, real-time PCR         CLINICAL HISTORY as applicable for Pap screening: MT7       no Pap within last 7 yrs         AB       HR HPV or abnl Pap Hx/Rx         ABB       abnormal bleeding (postcoital, postmenopausal)         HO       hormones (HRT, BCP, Depc)         FHX       personal/family Hx GYN CA XR         Pelvic radiation       HYT         HYT       cervix surgically removed OHR	
ThinPrep w/Imaging           58315         F           90934         F           90933         F           Pap, refle: (ages 21 a)           90933         F           Pap & HP           91339         B           Pap & HP           (cotesting)           91414         F           F         Pap & HP           (cotesting)           91414         F           Pap & HP           (cotesting)           91414         F           Pap & HP           (cotesting)           91414           F         Pap & HP           (cotesting)           91500         Trichom           90570         SureSwi           @ 16494         SureSwi           @ 15509         SureSwi           @ 1733         SureSwi           @ 91477         SureSwi           @ 91474         SureSwi           @ 91474         SureSwi	x HPV, if ASCUS and over) Y g for ages 30-65) V, CT/NG g with STI risks) V, reflex genotyping e when Pap-, HPV+) mplified Molec oniasis vaginalis ab® HSV 1&2 ab® Candidiasis, ab® Bacterial Vag ab® Vaginosis/Va ab® Vaginosis/Va ab® Mycoplasma ab® Mycoplasma	ThinPrep w/Imagi         58315       F         58316       F         58317       Pap 8         6000       Raps 8         16772       B         B       Pap 8         (cotes)       16772         16308       F         Pap 8       (cotes)         16308       F         Pap 8       (geno)         cular Menu (Aptiliae (urine and Sures))       (geno)         pCR       ginitis         ginitis <plus< td="">       a genitalium PCR         a/Ureaplasma Panea       hominis PCR         spp.       • See Back</plus<>	ng reflex HPV if ASCUS 21 and over) & HPV string for ages 30-65) & HPV, Cr/NG string with STI risks) & HPV, reflex genotyping type when Pap-, HPV+) ma) 2Swab®) wab®) el PCR for Description of Panels	Sure Path         Sure           14471 F         18810           14499 F         18811           15095 F         18812           16770 B         18828           16306 F         18828           SOURCE:         CX           CX         C           VG         V           PM         postmer           PG         pregna           PP         postpati           IUC         IUD           prev. Pay/Biop	Path w/li Path w/li F Pap (ag F Pap (co B P Pap (co B P Pap (co F Pap 16, (ge ervix mdocervix agina /modocervix agina /modocervix agina /modocervix sy	maging b), reflex HPV, if ASCUS es 21 and over) b & HPV testing for ages 30-65) b & HPV, CT/NG testing with STI risks) b & HPV, reflex genotyping 18 notype when Pap-, HPV+) 	11361       B Chlamydia trachomatis (CT)         11362       B Neisseria gonorrhoeae (NG)         11363       B CT/NG         90521       Trichomonas vaginalis         90827       Aptima HPV mRNA (ThinPrep only)         90942       Aptima HPV mRNA, reflex genotyping         16,18/45 (ThinPrep only)         31532       HPV DNA         19863       HPV DNA, reflex genotyping 16,18         90569       HSV 1 & 2 DNA, real-time PCR         CLINICAL HISTORY       as applicable for Pap screening:         MT7       no Pap within last 7 yrs         AB       HR HPV or abnl Pap Hx/Rx         ABB       abnormal bleeding         (postcoital, postmenopausal)         HO       hormones (HRT, BCP, Depc)         FHX       pelvic radiation         HYT       cervix surgically removed         OHR       other high risk factor, specify'         † Specify       *	
ThinPrep w/Imaging           58315         F           90934         F           90933         F           Pap, refle: (ages 21 a)           90933         F           Pap & HP           91339         B           Pap & HP           (cotesting)           91414         F           F         Pap & HP           (cotesting)           91414         F           Pap & HP           (cotesting)           91414         F           Pap & HP           (cotesting)           91414           F         Pap & HP           (cotesting)           91500         Trichom           90570         SureSwi           @ 16494         SureSwi           @ 15509         SureSwi           @ 1733         SureSwi           @ 91477         SureSwi           @ 91474         SureSwi           @ 91474         SureSwi	x HPV, if ASCUS and over) Y g for ages 30-65) V, CT/NG g with STI risks) V, reflex genotyping e when Pap-, HPV+) mplified Molec oniasis vaginalis ab® HSV 1&2 ab® Candidiasis, ab® Bacterial Vag ab® Vaginosis/Va ab® Vaginosis/Va ab® Mycoplasma ab® Mycoplasma	ThinPrep w/Imagi         58315       F         58316       F         58317       Pap 8         6000       Raps 8         16772       B         B       Pap 8         (cotes)       16772         16308       F         Pap 8       (cotes)         16308       F         Pap 8       (geno)         cular Menu (Aptiliae (urine and Sures))       (geno)         pCR       ginitis         ginitis <plus< td="">       a genitalium PCR         a/Ureaplasma Panea       hominis PCR         spp.       • See Back</plus<>	ng reflex HPV if ASCUS 21 and over) & HPV string for ages 30-65) & HPV, Cr/NG string with STI risks) & HPV, reflex genotyping type when Pap-, HPV+) ma) 2Swab®) wab®) el PCR for Description of Panels	Sure Path         Sure           14471 F         18810           14499 F         18811           15095 F         18812           16770 B         18828           16306 F         18828           SOURCE:         CX           CX         C           VG         V           PM         postmer           PG         pregna           PP         postpati           IUC         IUD           prev. Pay/Biop	Path w/li Path w/li F Pap (ag F Pap (co B P Pap (co B P Pap (co F Pap 16, (ge ervix mdocervix agina /modocervix agina /modocervix agina /modocervix sy	maging b), reflex HPV, if ASCUS es 21 and over) b & HPV testing for ages 30-65) b & HPV, CT/NG testing with STI risks) b & HPV, reflex genotyping 18 notype when Pap-, HPV+) 	11361       B Chlamydia trachomatis (CT)         11362       B Neisseria gonorrhoeae (NG)         11363       B CT/NG         90521       Trichomonas vaginalis         90827       Aptima HPV mRNA (ThinPrep only)         90942       Aptima HPV mRNA, reflex genotyping         16,18/45 (ThinPrep only)         31532       HPV DNA         19863       HPV DNA, reflex genotyping 16,18         90569       HSV 1 & 2 DNA, real-time PCR         CLINICAL HISTORY       as applicable for Pap screening:         MT7       no Pap within last 7 yrs         AB       HR HPV or abnl Pap Hx/Rx         ABB       abnormal bleeding         (postcoital, postmenopausal)         HO       hormones (HRT, BCP, Depc)         FHX       pelvic radiation         HYT       cervix surgically removed         OHR       other high risk factor, specify'         † Specify       *	
ThinPrep w/Imaging           58315         F           90934         F           Pap, refle:         (ages 21 a)           90933         F         Pap & HP           90133         F         Pap & HP           901339         B         Pap & HP           901339         B         Pap & HP           91414         F         Pap & HP           16.1845         (genotype           A         A           B         11363         Chlamy(19550)           91550         Trichom           90570         SureSwi           (915509)         SureSwi           (91475)         SureSwi           (91477)         SureSwi           (91476)         SureSwi           (91476)         SureSwi	x HPV, if ASCUS and over) V for ages 30-65) V, CT/NG y with STI risks) V, reflex genotyping e when Pap-, HPV+) <b>mplified Molec</b> dia & Gonorrhoe oniasis vaginalis ab® HSV 1&2 ab® Candidiasis, ab® Bacterial Vag ab® Vaginosis/Va ab® Vaginosis/Va ab® Vycoplasma ab® Mycoplasma ab® Mycoplasma ab® Mycoplasma ab® Ureaplasma	ThinPrep w/Imagi 58315 F Pap 58316 F Pap 58316 Pap 58317 Pap 8 (cotes 16772 B Pap 8 16772	ng reflex HPV if ASCUS 21 and over) & HPV string for ages 30-65) & HPV, Cr/NG string with STI risks) & HPV, reflex genotyping type when Pap-, HPV+) ma) 2Swab®) wab®) el PCR for Description of Panels	Sure Path         Sure           14471 F         18810           14499 F         18811           15095 F         18813           16770 B         18825           16306 F         18826           CX         C           ECC         e           VG         V           LMP         _/_           PM         postmer           PG         pregna           PP         postpart           IUC         IUD           prev. Pay/Biop         case # & result	Path w/li P F Pap F Pap F Pap G F Pap Coo B B Pap (coo B F Pap (coo F Pap (co	maging b), reflex HPV, if ASCUS es 21 and over) b & HPV testing for ages 30-65) b & HPV, CT/NG testing with STI risks) b & HPV, reflex genotyping 18 notype when Pap-, HPV+) 	11361       B Chlamydia trachomatis (CT)         11362       B Neisseria gonorrhoeae (NG)         11363       B CT/NG         90521       Trichomonas vaginalis         90827       Aptima HPV mRNA (ThinPrep only)         90942       Aptima HPV mRNA, reflex genotyping         16,18/45 (ThinPrep only)         31532       HPV DNA         19863       HPV DNA, reflex genotyping 16,18         90569       HSV 1 & 2 DNA, real-time PCR         CLINICAL HISTORY       as applicable for Pap screening:         MT7       no Pap within last 7 yrs         AB       HR HPV or abnl Pap Hx/Rx         ABB       abnormal bleeding         (postcoital, postmenopausal)         HO       hormones (HRT, BCP, Depc)         FHX       pelvic radiation         HYT       cervix surgically removed         OHR       other high risk factor, specify'         † Specify       *	
ThinPrep w/Imaging         58315       F         90934       F         Pap, refle         (ages 21 a)         90933       F         Pap & HP         91339       B         Pap & HP         91339       B         Pap & HP         16,18/45         (cotesting         91414       F         Pap & HP         16,18/45         (genotype         A1         B       11363         Chlamyc         19550       Trichorm         90570       SureSwa         @       16494         SureSwa       91475         @       91475         SureSwa       91476         SureSwa       91476         SureSwa       91476         SureSwa       91476         SureSwa       91476	x HPV, if ASCUS and over) V of or ages 30-65) V, CT/NG owith STI risks) V, reflex genotyping e when Pap-, HPV+) mplified Molect dia & Gonorrhoet oniasis vaginalis ab® HSV 1&2 ab® Candidiasis, ab® Bacterial Vag ab® Vaginosis/Va ab® Vaginosis/Va ab® Mycoplasma ab® Mycoplasma ab® Mycoplasma ab® Mycoplasma ab® Ureaplasma	ThinPrep w/Imagi 58315 F Pap 58316 F Pap, 58316 F Pap, 58317 Pap & 16772 B Pap & 16772 B Pap & 16772 B Pap & 16308 F Pap & 16308 F Pap & 16308 G F F F F F F F F F F F F	ng reflex HPV if ASCUS 21 and over) & HPV isting for ages 30-65) & HPV, CT/NG sting with STI risks) & HPV, reflex genotyping itype when Pap-, HPV+) ma) Swab®) wab®) el PCR for Description of Panels ests	Sure Path         Sure           14471 F         18810           14499 F         18811           15095 F         18813           16770 B         18828           16306 F         18828           SOURCE:         CX           CX         C           PC         Pregna           PC         postmer           PC         IUC           IUD         prev. Par/Biop           case # & result	Path w/li Path w/li F Pap F Pap (co B P Pap (co B P	maging b), reflex HPV, if ASCUS es 21 and over) b & HPV testing for ages 30-65) b & HPV, CT/NG testing with STI risks) b & HPV, reflex genotyping 18 notype when Pap-, HPV+) 	11361       B Chlamydia trachomatis (CT)         11362       B Neisseria gonorrhoeae (NG)         11363       B CT/NG         90521       Trichomonas vaginalis         90827       Aptima HPV mRNA (ThinPrep only)         90942       Aptima HPV mRNA, reflex genotyping         16,18/45 (ThinPrep only)         31532       HPV DNA         19863       HPV DNA, reflex genotyping 16,18         90569       HSV 1 & 2 DNA, real-time PCR         CLINICAL HISTORY       as applicable for Pap screening:         MT7       no Pap within last 7 yrs         AB       HR HPV or abnl Pap Hx/Rx         ABB       abnormal bleeding         (postcoital, postmenopausal)         HO       hormones (HRT, BCP, Depc)         FHX       pelvic radiation         HYT       cervix surgically removed         OHR       other high risk factor, specify'         † Specify       *	
ThinPrep w/Imaging         58315       F         90934       F         Pap, refle:         (ages 21 a)         90933       F         Pap & HP         (cotesting)         91339       B         Pap & HP         (cotesting)         91339       B         Pap & HP         (cotesting)         91414       F         F       Pap & HP         16.1845         (genotype         A         B       11363         Chlamy(19550)         Trichom         90570       SureSwa         (61898)       SureSwa         91475       SureSwa         91475       SureSwa         91476       SureSwa	x HPV, if ASCUS and over) V of or ages 30-65) V, CT/NG owith STI risks) V, reflex genotyping e when Pap-, HPV+) mplified Molect dia & Gonorrhoet oniasis vaginalis ab® HSV 1&2 ab® Candidiasis, ab® Bacterial Vag ab® Vaginosis/Va ab® Vaginosis/Va ab® Mycoplasma ab® Mycoplasma ab® Mycoplasma ab® Mycoplasma ab® Ureaplasma	ThinPrep w/Imagi 58315 F Pap 58316 F Pap, 58316 F Pap, 58317 Pap & 16772 B Pap & 16772 B Pap & 16772 B Pap & 16308 F Pap & 16308 F Pap & 16308 G F F F F F F F F F F F F	ng reflex HPV if ASCUS 21 and over) & HPV sting for ages 30-65) & HPV, CT/NG sting with STI risks) & HPV, reflex genotyping type when Pap-, HPV+) ma) SWab®) el PCR for Description of Panels fests	Sure Path         Sure           14471 F         18810           14499 F         18811           15095 F         18813           16770 B         18828           16306 F         18828           SOURCE:         CX           CX         C           PC         Pregna           PC         postmer           PC         IUC           IUD         prev. Par/Biop           case # & result	Path w/li Path w/li F Pap F Pap (co B P Pap (co B P	maging b), reflex HPV, if ASCUS es 21 and over) b & HPV testing for ages 30-65) b & HPV, CT/NG testing with STI risks) b & HPV, reflex genotyping 18 notype when Pap-, HPV+) 	11361       B Chlamydia trachomatis (CT)         11362       B Neisseria gonorrhoeae (NG)         11363       B CT/NG         90521       Trichomonas vaginalis         90827       Aptima HPV mRNA (ThinPrep only)         90942       Aptima HPV mRNA, reflex genotyping         16,18/45 (ThinPrep only)         31532       HPV DNA         19863       HPV DNA, reflex genotyping 16,18         90569       HSV 1 & 2 DNA, real-time PCR         CLINICAL HISTORY       as applicable for Pap screening:         MT7       no Pap within last 7 yrs         AB       HR HPV or abnl Pap Hx/Rx         ABB       abnormal bleeding         (postcoital, postmenopausal)         HO       hormones (HRT, BCP, Depc)         FHX       pelvic radiation         HYT       cervix surgically removed         OHR       other high risk factor, specify'         † Specify       *	

DLOO DIAGNOSTIC LABORATORY OF OKLAHOMA. WWW.dlolab.com INHERITED CANCER RISK TESTING BILL TO: PRINT PATIENT NAME (LAST, FIRST, MIDDLE)	С
Lab Card/Select     Patient     REGISTRATION # (IF APPLICABLE)     M M. M	D YEAR SEX
FILLED OUT IN ITS ENTIRETY. Beflex tests are performed at an	HONE #
IAME: DDRESS: TTY, STATE, ZIP DDRESS: TTY, STATE, ZIP DE INS DE INS DE INS DE INS DE INS DISIBLE PARTY (LA DE INS DISIBLE PARTY (LA DISIBLE PARTY (LA DIS	THAN PATIENT
📮 ICD Diagnosis Codes are Man	ARTY) APT. # KEY #
ATE COLLECTED TIME AM TOTAL VOL/HRS. Fasting State ZIP	, a
IPI/UPIN ORDERING/SUPERVISING PHYSICIAN AND/OR PAYORS (MUST BE U	
The Insured ID NO. # GROUP #	
INSURANCE ADDRESS	
CITY STATE	
ADDIT'L PHYS.: Dr. IN-PHYSICIAN NAME PROVIDER: ADDIT'L PHYS.: Dr. IN-PHYSICIAN NAME PROVIDER: B = Has both diagnosis and frequency rules for coverage B = Has both diagnosis and frequency-related coverage limit	Provide signed kit. ABN when
Fax Results to: ( ICD Codes (enter all that apply)	itations. necessary
end     Client # OR NAM       uplicate     ADDRESS:	
PPOPT TO: CITY:STATEZIP THIS REQUISITION MUST BE ACCOMPANIED BY THE PATIENT AND FAMILY CLINICAL HISTORY FORM.	FOLI
FORM AVAILABLE THROUGH YOUR LOCAL REPRESENTATIVE OR BY VISITING WWW.BRCAVANTAGE.COM	C
BRCA-Related Breast and/or Ovarian Cancer Syndrome       Expanded Hereditary Cancer Risk Panels         @91863	•
(BRCA1 and BRCA2 sequencing and deletion/duplication) (BRCA1 and BRCA2 if negative reflex to:TP53, PTEN, CDH1, STK11, PAI	ALB2)
BrcAvantage® Ashkenazi Jewish Screen     (BRCA1, BRCA2, TP53, PTEN, CDH1, STK11, PALB2)	
@92140 BRCAvantage <sup>®</sup> Ashkenazi Jewish Screen w/Reflex to BRCAvantage <sup>®</sup> Comprehensive L (Ashkenazi Jewish Screen, if negative reflex to BRCAvantage <sup>®</sup> Comprehensive.)	C
@91865 BRCAvantage® Single Site     L     (APC, BM/RTA, CDH1, EPCAM, MLH1, MSH2, MSH6, MUTYH (MYH CHYH (MYH CHYH CHYH CHYH CHYH CHYH CHYH CHYH C	H), PMS2,
(Known familial mutation in BRCA1 or BRCA2 gene) @93792 □ Qvantage™ Hereditary Women's Health Cancer Panel (14 Ger (ATM, BRCA1, BRCA2, CDH1, CHEK2, EPCAM, MLH1, MSH2, MSH6,	
91461 □ Lynch Syndrome Panel (Sequencing and deletion/duplication in MLH1, MSH2 (inc. EPCAM), MSH6, and PMS2) (APC, ATM, BARD1, BMR7IA, BRCA1, BRCA2, BRIP1, CDH1, CDK4,	
CHEK2, EPCAM, MENI, MENI, MSH2, MSH5, MUTTH (MYH), NBN, Single Gene Testing POLDI, POLE, PTEN, RAD51C, RAD51D, RET, SDHB, SDHC, SDHD, S	, NF1, PALB2, PMS2,
@91460         MLH1         @91471         MSH2 (inc. EPCAM)           @91458         MSH6         @91457         PMS2         Other           @91458         MSH6         @91457         PMS2         Other	Poutz Jagbara Sundrama)
Single Site (select gene below) @92571 PALB2 @92566 PTEN (Ha	lamartoma Tumor Syndrome, nc. Cowden Syndrome)
(Known familial mutation in MLH2, MSH2 (inc. EPCAM) or MSH6)	(033737 AFC
EQUIRED SIGNATURES ATLENT ACKNOWLEDGEMENT authorize Quest Diagnostics Quest) to release information received, including, without limitation, medical information, which cludes laboratory test results, to my health plan/insurance carrier and its authorized representatives as necessary for	Clinical History Form to 855.422.5181
pimbursement. I further authorize my health plan/insurance carrier to directly pay Quest for the services rendered. <sup>1</sup> understand tat I may be responsibile for portions of this test not covered by my insurance, and that Quest will contact me prior to test start NUY if my responsibility for coinsurance, deductible, and/or non-covered services is estimated to be greater than \$350. IGNATURE REQUIRED	equirements. You should only
atient Signature Date	
TATEMENT OF MEDICAL NECESSITY AND INFORMED CONSENT have supplied information to the patient regarding genetic testing and the patient has given consent for genetic testing to be erformed. I further confirm that this test is medically necessary for the diagnosis or detection of disease, illness, impairment, mptom, syndrome, or disorder and the results will be used in the medical management and treatment decisions for the patient. I	
mptom, syndrone or disorder and the results will be used in the medical management and treatment decisions for the patient. I onfirm that the person listed in the Ordering Physician space above is authorized by law to order the test(s) requested herein. IGNATURE REQUIRED	
Iedical Professional's Signature X Date	C



BLCO LABORATORY 800.891.2917 • WWW.dlolab.com	witho	ion Drug Mon out MedMATC	`H® ⊂	BILL TO: My Account Insurance Provided Lab Card/Select Patient	PRINT PATIENT NAME (	PLICABLE)	M M D D	YEAR SEX
ACCOUNT #: NAME: ADDRESS: CITY, STATE, ZIP TELEPHONE #:		Reflex An Performed Each Samp	d Confirm d At An A ble Should Patient Ide	are Listed On The Ba nation Tests Are dditional Charge Be Labeled With At entifiers At T	PA OF INS	REFER	PATIENT PHONE	OTHER THAN PATIENT
DATE COLLECTED TIME		IRS.	P				STATE ZIP	
NPI/UPIN ORDERING/SUPERVISING P			IC					
				MEMBER	TIONSHIP TO INSURED: INSURANCE CO. NAME // INSURED ID NO. # CE ADDRESS	SELF	GROUP #	
							STATE ZIP	
ADDIT'L PHN NON-PHYSICIAN NAME PROVIDER:	NPI	/UPIN <u>         </u> #		Medicare Limited Coverage Tests		ered for the reported frequency rules for co e performed with reso osis and frequency-re	diagnosis. overage. earch/experimental kit. lated coverage limitatio	Provide signed ABN when ns. necessary
□ Fax Results t <sub>Send</sub> Client #					ICD Coc	les (enter all 1	that apply)	
Duplicate ADDRESO Report to: CITY:	STAT	E ZIP						
ir	verse for profile comp			Drug/Drug C	lass	Screen	Test Codes Screen w/confirmation	Quantitative
PRESCRIPTION DRUG MONITORING PRO	FILES S	S,C	S,C,	Alcohol Meta		□ 92222	@ [] 16910 @ [] 16885	□ 16217 □ 16913
Base Profile	□ 16260	🗆 16457		Amphetamin	ies d/l Isomers		91589	92483
Profile 1	□ 92466		924	59 Barbiturates		□ 92223 □ 92224	@ 🗌 16886	□ 16912 □ 16914
				Buprenorphi Carisoprodo		@ 🗌 16207	@ 🗌 16901	□ 16213 □ 16902
Profile 2	92467	92461		Cocaine Met Fentanyl	abolite	□ 92225	@ 🗌 16888	□ 16916 □ 16900
Profile 3	□ 16855	🗌 16456		Gabapentin Heroin Meta	bolite	□ 92226	@ 🗌 16911	□ 16904 □ 90329
Profile 4	□ 92468	□ 92462		Marijuana M MDMA/MDA	etabolite	□ 92227 □ 92228	@ □ 16889 @ □ 16909	□ 16917 □ 90331
Profile 5	□ 90347	☐ 90318	□ 924	Meperidine	Metabolite (EDDP)	□ 92229	@ [] 16890	□ 16905 □ 16918
				Wiethadone	amine d/l isomers			□ 90319 □ 90246
Profile 6		92464		Opiates		92230		□ 16298
Profile 7		092465		Oxycodone Phencyclidin	e	□ 92231 □ 92232	@ 🗌 16892 @ 🗌 16893	□ 16920 □ 16921
Profile 8		□ 92490		Pregabalin Propoxypher	ne	□ 92233	@ 🗌 16894	□ 16908 □ 16922
S = screen S,C = Screen, reflex to con	firmation S,C, I = Screer	, reflex to confirmat	tion, d/l isom					□ 90243 □ 16906
ADDITIONAL TESTS: (MUST INCLUDE CC	OMPLETE TEST NAME AND	ORDER CODE.)		Tricyclic Anti		on Drug Monitoring Cor	nsultation Hotline 877-40-F	16903 RX-TOX (877-407-9869)
								]
COMMENTS, CLINICAL INFORMATION:		t of one normality	Judice 84- 1	TOTAL TESTS ORDERED				
Physician Signature (Required for PA, NY, NJ 8 DLO, Diagnostic Laboratory of Oklahoma, the associate Diagnostic Laboratory of Oklahoma. 0020630C-XO. Rev	of the patient.			icare and Medicaid), o for the diagnosis and t <sup>arks of</sup>	reatment			



<b>DL</b> ( 800.891.2917	• ww	DIFFER	R® DIAGNOSTIC ENTIAL PANELS	BILL TO: My Account Insurance Provided Labcard Select Patient	PRINT PATIENT NAME (	PLICABLE)	RTH MM/DD/Year	
ACCOUNT # NAME: ADDRESS: CITY, STATE TELEPHONE	, ZIP:			performed at an additio buld be labeled wittifiers at tig	ROOM	LAB REFER URED/RESPONS	PATIENT PHON	E # - IF OTHER THAN APT. # KEY #
DATE COLLEC		TIME AM : PM G/SUPERVISING PHYSICIAN AND/O	TAL VOL/HP5. HR DR PA EI		LATIONSHIP TO THE NARY INSURANCE ( MEMBER/INSURED ID #	CO. NAME	STATE	ZIP
ADDIT'L P	NA		NPI/UPIN			be covered for the reported		ZIP Provide signed
PHYSICIAN PROVIDER: Fax Results to Send Duplicate Clier Report to: Addu City	nt # OI ress:	R NAME:	ATE ZIP:		Tests B= Has both o	ervice performed with res diagnosis and frequency-re D Codes (enter	elated coverage limitation	ABN when necessary
			<b>extructions:</b> One PCR <sup>®</sup> testing must be	Specimen and e collected using	TEM-PCR® Swab	Kit, #9001285	Specimens	I
Diagnosti (Components		erential Panels	Acceptable Speci					
<u>@</u> 95052		Bacterial Pneumonia Panel	Bronchial Aspirate Sputum Specimen		haryngeal Aspirate	e/Wash Nas	opharyngeal Swab	
95045		Gastrointestinal Panel	Rectal Swab	Stool S	pecimen	Oth	er:	
@ 95048		Infectious Disease Panel	General Swab	Synovi	al Fluid	Oth	er:	
@ 96411		Necrosis Panel	General Swab	Other		Sou	irce:	
@ 95049		Respiratory Infection Panel	Bronchial Aspirate Sputum Specimen		haryngeal Aspirate	e/Wash Nas	opharyngeal Swab	
@ 95852		Skin and Soft Tissue Panel	General Swab	Other		Sou	irce:	
@ 95047		Staphylococcus Differentiation Panel	General Swab Source:	Nasal	Swab Synovia	ll Fluid Oth	ier:	
58753		Viral Respiratory Panel	Bronchial Aspirate Sputum Specimen	·	naryngeal Aspirate Swab	/Wash Nas Oth	opharyngeal Swab Ier:	

COMMENTS, CLINICAL INFORMATION:

For any patient of any payor (including Medicare and Medicaid), only order those tests which are medically necessary

for the diagnosis and treatment of the patient. Diagnostic Laboratory of Oklahoma, DLO, any associated logos, and all associated Diagnostic Laboratory of Oklahoma registered or unregistered trademarks are the property of Diagnostic Laboratory of Oklahoma. All third party marks—® and ™—are the property of their respective owners. ©2016 Diagnostic Laboratory of Oklahoma, LLC. All rights reserved. Revised 09/2016

DLC	DIAGNOSTIC LABORATORY OF OKLAHOMA.	Non-Invasive Prenatal Scr 800.891.2917 • www.dlola		BILL TO: My Account Insurance Provided Lab Card/Select Patient	PRINT PATIENT NAME (LA		DDLE)		YEAR SEX
ACCOUNT #: NAME:		Additio	nal Charg	Performed At A ge. uld be labeled	n PATIENT SOCIAL SE		EPARTY P T, FIR	How	TIENT ID #
ADDRESS: CITY, STATE, ZIP TELEPHONE #:		at time	least two of collec	patient identif tion.		DRESS		BLE PARTY)	
DATE COLLECTED	ING/SUPERVISING PH	AM TOTAL VOL/HRS. PM ML HR VSICIAN AND/OR PAYORS (MUST BE IN					STATE	ZIP	
					HIPTCANSURED: ANCE CO. NAME	SELF	GROUP #		EPENDENT
					ICE ADDRESS				
ADDIT'L PHYS     NON-PHYSICIAN     PROVIDER:     Fax Results	NAME	NPI/UPIN L I I I I.D.#		Medicare Limited Coverage Tests	<ul> <li>@ = May not be cover</li> <li>F = Has prescribed fre</li> <li>&amp; = A test or service p</li> <li>B = Has both diagnosi</li> </ul>		oorted diagnosis. s for coverage. th research/experir ncy-related coverage all that app		Provide signed ABN when ns. necessary
Send Client #	# OR NAME:					s (enter	ап тпат арр	1y)	
Duplicate ADDRES Report to: CITY: _	SS:	STATE ZIP _							
A	·· Concenting								
Aneuploid	<u>,                                     </u>	or fotal Chromosomal abnormalities (as or	arly as 10.0 we		al Tube Defect Screeni	<u> </u>	(15.0 22.9 14/00	ke gostativ	an)
92777 🗆	<u>,                                     </u>	or fetal Chromosomal abnormalities (as ea DNA StreckTubes	arly as 10.0 we		al Tube Defect Screeni D  Maternal Serum AF 1 mL Red Top SST	<u> </u>	(15.0 – 22.9 wee	ks gestatio	on)
92777 Collection D	QNatal™ Advanced fo Two 10mL Cell Free I Pate:	DNA Streck Tubes	arly as 10.0 we	eks gestation) @5059 Date of	Image: Maternal Serum AFI         1 mL Red Top SST         Birth:       // Co	P (MSAFP)	:/		
92777 C Collection D Estimated D	ONatal™ Advanced fo Two 10mL Cell Free late: late of Delivery (EDD	DNA Streck Tubes          //           0):        /	arly as 10.0 we	eks gestation) @5055 Date of Estimat	Maternal Serum AFI     1 mL Red Top SST  Birth: / / Cc ed Date of Delivery (EDD):	P (MSAFP)	://	Maternal W	eight: Ibs
92777 C Collection D Estimated D	QNatal™ Advanced fo Two 10mL Cell Free I late: late of Delivery (EDD Fetuses: □ One □	DNA Streck Tubes		eks gestation) @5059 Date of Estimat Determ	Image: Maternal Serum AFI         1 mL Red Top SST         Birth:       // Co	P (MSAFP)	: / /    al Period (LMP)   🗔	Maternal W Physical Exa	eight: lbs am
Collection D Estimated D Number of Maternal He	QNatal™ Advanced fo Two 10mL Cell Free I late: late of Delivery (EDD Fetuses: □ One □	DNA StreckTubes          /          /           D):           /           JTwo         □Three         □ More than 3		eks gestation) @5053 Date of Estimat Determ Mother Numbe	Maternal Serum AFI         1 mL Red Top SST         Birth:       // Co         ced Date of Delivery (EDD):         ined by:       Ultrasound	P (MSAFP)	: / /    al Period (LMP)   [] Asian   [] Caucasian	Maternal W Physical Exa Hispanio	eight: lbs am c 🔲 Other:
927777 C Collection D Estimated D Number of Number of Increased ri Yes T	QNatal <sup>™</sup> Advanced for Two 10mL Cell Free Pate: Pate of Delivery (EDE Fetuses: ☐ One ☐ pight: ft sk due to (Must resp No	DNA Streck Tubes/ D):/ ]Two □Three □ More than 3 in. Maternal Weight: pond to all):		eks gestation) @5053 Date of Estimat Determ Mother Numbe Yes No U	Maternal Serum AFI     1 mL RedTop SST Birth:/ Cc ed Date of Delivery (EDD): ined by: Ultrasound L 's Ethnic Origin: African A r of Fetuses: One Two Patient is an insulin-depende	P (MSAFP)	: / /   	Maternal W Physical Exa Hispanio	eight: lbs am c 🔲 Other:
927777	QNatal <sup>™</sup> Advanced for Two 10mL Cell Free Pate: Pate of Delivery (EDE Fetuses: ☐ One ☐ Pight: ft sk due to (Must resp No ☐ Advanced Mate	DNA Streck Tubes/ D):/ ]Two □Three □ More than 3 in. Maternal Weight: pond to all):		eks gestation) @ 5055 Date of Estimat Determ Mother Numbe Yes No □ □	Maternal Serum AFI     1 mL RedTop SST Birth:/ Cc ced Date of Delivery (EDD): ined by: Ultrasound L 's Ethnic Origin: African A r of Fetuses: One Two	P (MSAFP)	: / /    al Period (LMP) Asian Caucasian an 2 How many f rior to pregnancy rcy	Maternal W Physical Exa Hispanio	eight: lbs am c 🔲 Other:
927777 C Collection D Estimated D Number of Maternal He Yes I Yes I Company Of Maternal He	QNatal <sup>™</sup> Advanced for Two 10mL Cell Free Pate: Pate of Delivery (EDE Fetuses: ☐ One ☐ pight: ft sk due to (Must resp No	DNA Streck Tubes		eks gestation) @5053 Date of Estimat Determ Mother Numbe Yes No D U D ther F	Maternal Serum AFI     ImL RedTop SST     ImL RedTop SST     Birth:/ Co     ced Date of Delivery (EDD):     ined by: Ultrasound L     's Ethnic Origin: African A     r of Fetuses: One Two     Patient is an insulin-depende     This is a repeat specimen for     History of neural tube defect     televant Clinical Information:	P (MSAFP) Solution Date 	:// al Period (LMP) Asian Caucasian an 2 How many f rior to pregnancy icy in:	Maternal W Physical Exa Hispanio	eight: lbs am c 🔲 Other:
92777	QNatal™ Advanced for         Two 10mL Cell Free         bate:         bate of Delivery (EDE         Fetuses:       One         cight:      ft.         sk due to (Must resp         No      Advanced Mate         Advanced Mate      Advanced Mate	DNA StreckTubes/ D):/ ]Two □Three □ More than 3 in. Maternal Weight: poond to all): rnal Age sound		eks gestation) @ 5055 Date of Estimat Determ Mother Numbe Yes No Other F Inform 1. Mate	Maternal Serum AFI     ImL RedTop SST     ImL RedTop SST     Birth:/ Cc     ced Date of Delivery (EDD):     ined by:Ultrasound     's Ethnic Origin:African A     r of Fetuses:OneTwo     Patient is an insulin-depende     This is a repeat specimen for     History of neural tube defect     telelevant Clinical Information:     red Consent for Materna     rmal Serum AFP (MSAFP) is.	P (MSAFP) bilection Date 	: / /   	Maternal W Physical Exa Hispania etuses?	eight: Ibs am c Other:  ts and may lead to
92777	QNatal™ Advanced for         Two 10mL Cell Free         late:         late of Delivery (EDE         Fetuses:       One         light:      ft.         sk due to (Must resp         No      Advanced Mate         Advanced Mate      Abnormal MSS         Abnormal Ultras      Personal or Fam	DNA StreckTubes/ D):/ ]Two □Three □ More than 3 in. Maternal Weight: bond to all): rnal Age sound hily Hx		eks gestation) @5053 Date of Estimat Determ Mother Numbe Yes No Date Other F Inform 1. Mate the c 2. Neur	Maternal Serum AFI     ImL RedTop SST     ImL RedTop SST  Birth: / Cc ed Date of Delivery (EDD): ined by: Ultrasound L 's Ethnic Origin: African A r of Fetuses: One Two Patient is an insulin-depende This is a repeat specimen for History of neural tube defect lelevant Clinical Information: red Consent for Materna rmal Serum AFP (MSAFP) is letection of 95% of fetuses w al tube defects (such as spin	P (MSAFP) billection Date 	: / /   al Period (LMP) □ Asian □ Caucasian an 2 How many f rior to pregnancy in: p reen for open neural ally and 65-80% of fe	Maternal W Physical Exa Hispani etuses?	eight: Ibs am c Other:  ts and may lead to open spina bifida.
927777 C Collection D Estimated D Number of Maternal He Increased ri Yes Other Opt-Out f	QNatal™ Advanced for         Two 10mL Cell Free         vate:         vate of Delivery (EDE         Fetuses:       One         eight:      ft.         sk due to (Must resp         No      Advanced Mater         Advanced Mater         Abnormal MSS         Abnormal Ultras         Personal or Fam         or subchromosomal         or fetal sex	DNA StreckTubes/ D):/ ]Two □Three □ More than 3 in. Maternal Weight: poond to all): rnal Age sound		eks gestation) @5053 Date of Estimat Determ Mother Numbe Yes No Date of Estimat Determ Mother Numbe Yes No Date of Inform I. Mate the dat S. Som	Maternal Serum AFI     ImL RedTop SST     ImL RedTop SST Birth:/ Co ed Date of Delivery (EDD): ined by: Ultrasound L 's Ethnic Origin: African A r of Fetuses: One Two Patient is an insulin-depende This is a repeat specimen for History of neural tube defect televant Clinical Information: Thetection of 95% of fetuses w ral tube defects (such as spin levelop completely. e open neural tube defects a	P (MSAFP) ollection Date 	:// al Period (LMP) Asian Caucasian an 2 How many f rior to pregnancy ccy in: P een for open neural aly and 65-80% of fe anencephaly) occur ered with skin may r	Maternal W Physical Exa Hispanie etuses? I tube defecc tuses with when the s not be detecc	eight: Ibs am c  _ Other:  ts and may lead to open spina bifida. pine and brain do
927777 C Collection D Estimated D Number of Maternal He Increased ri Yes Other Opt-Out f	QNatal™ Advanced for         Two 10mL Cell Free         vate         vate of Delivery (EDE         Fetuses:       One         eight:      ft.         sk due to (Must resp         No      Advanced Mate         Advanced Mate      Abnormal MSS         Abnormal Ultras      Personal or Fam         or subchromosomal	DNA StreckTubes/ D):/ ]Two □Three □ More than 3 in. Maternal Weight: bond to all): rnal Age sound hily Hx		eks gestation) @ 5053 Date of Estimat Determ Mother Numbe Yes No D Determ Other F Inform NMate The C S. Neu not C S. Som birth 4. Scree	Maternal Serum AFI     ImL RedTop SST     ImL RedTop SST     Birth:/ Cc     ced Date of Delivery (EDD):     ined by: Ultrasound L     's Ethnic Origin: African A     r of Fetuses: One Two     Patient is an insulin-depende     This is a repeat specimen for     History of neural tube defect     letevant Clinical Information:     red Consent for Materna     rmal Serum AFP (MSAFP) is.     letection of 95% of fetuses w     al tube defect(s and mental retardati     red positive results mean furthered	P (MSAFP) bilection Date 	:// al Period (LMP) □ Asian □ Caucasian an 2 How many f rior to pregnancy icy in: P reen for open neural aly and 65-80% of fe anencephaly) occur pred with skin may t letected by MSAFP ay be necessary to	Maternal W Physical Exa Physical Exa Hispania etuses? Itube defect tuses with a when the s not be detec screening. determine if	eight: Ibs am c Other: ts and may lead to open spina bifida. pine and brain do ted. Most other the fetus has a
927777	QNatal™ Advanced for         Two 10mL Cell Free         vate:         vate of Delivery (EDE         Fetuses:       One         eight:      ft.         sk due to (Must resp         No      Advanced Mater         Advanced Mater         Abnormal MSS         Abnormal Ultras         Personal or Fam         or subchromosomal         or fetal sex	DNA StreckTubes/ D):/ ]Two □Three □ More than 3 in. Maternal Weight: bond to all): rnal Age sound hily Hx		eks gestation) @ 5053 Date of Estimat Determ Mother Numbe Yes No 0 0 0 0 0 0 0 0 0 0 0 0 0 0 0 0 0 0 0	Maternal Serum AFI     ImL RedTop SST     ImL RedTop SST     Birth:/ Co     ced Date of Delivery (EDD):     ined by:Utrasound 's Ethnic Origin:African A r of Fetuses:OneTwo Patient is an insulin-depende This is a repeat specimen for History of neural tube defect telelvant Clinical Information: red Consent for Materna rmal Serum AFP (MSAFP) is. letection of 95% of fetuses w ral tube defects (such as spi evelop completely). e open neural tube defects a defects and mental retardati en positive results mean furt al tube defect. Such testing n of a small amount of amnin	P (MSAFP) bilection Date 		Maternal W Physical Exa Hispanie Hispanie etuses? Utube defect tuses with e when the s not be detec screening. determine if t, ultrasound	eight: Ibs am c  Other:  ts and may lead to open spina bifida. pine and brain do ted. Most other the fetus has a d, or removal and
927777	QNatal™ Advanced for         Two 10mL Cell Free         vate:         vate of Delivery (EDE         Fetuses:       One         eight:      ft.         sk due to (Must resp         No      Advanced Mater         Advanced Mater         Abnormal MSS         Abnormal Ultras         Personal or Fam         or subchromosomal         or fetal sex	DNA StreckTubes/ D):/ ]Two □Three □ More than 3 in. Maternal Weight: bond to all): rnal Age sound hily Hx		eks gestation)	Maternal Serum AFI     ImL RedTop SST     ImL RedTop SST     Birth:/ Co     Ged Date of Delivery (EDD):     ined by: Ultrasound L     's Ethnic Origin: African A     r of Fetuses: One Two     Patient is an insulin-depende     This is a repeat specimen for     History of neural tube defect     telection of 95% of fetuses w     al tube defects (such as spin     levelop completely.     e open neural tube defects an     defects and mental retardat     en positive results mean furt     tube defect. Such testing	P (MSAFP) billection Date 		Maternal W Physical Exa Hispania Hispania tube defect tuses with a when the s not be detecc screening. determine it, ultrasound tion of due	eight: Ibs am c Other: ts and may lead to open spina bifida. pine and brain do ted. Most other the fetus has a d, or removal and date, twin
927777	QNatal™ Advanced for         Two 10mL Cell Free         vate:         vate of Delivery (EDE         Fetuses:       One         eight:      ft.         sk due to (Must resp         No      Advanced Mater         Advanced Mater         Abnormal MSS         Abnormal Ultras         Personal or Fam         or subchromosomal         or fetal sex	DNA StreckTubes/ D):/ ]Two □Three □ More than 3 in. Maternal Weight: bond to all): rnal Age sound hily Hx		eks gestation)	Maternal Serum AFI InL RedTop SST Birth: / Cored Date of Delivery (EDD): ined by: Ultrasound L is Ethnic Origin: African Ar of Fetuses: One Two Patient is an insulin-depended This is a repeat specimen for History of neural tube defect talevant Clinical Information: Ted Consent for Materna Brmal Serum AFP (MSAFP) is. Teletection of 95% of fetuses we fait tube defects (such as spin levelop completely). E open neural tube defects and defects and mental retardati en positive results may occu anory, vaginal bleeding, or th creen positive for no appare e request of your physician, sw-up.	P (MSAFP) billection Date 	: /	Maternal W Physical Exa Physical Exa Hispanie etuses? I tube defect tuses with e when the s not be detec screening. determine if t, ultrasound tion of due efects. Som ren to a diag	eight: Ibs am c  Other: ts and may lead to oppen spina bifida. pine and brain do ted. Most other the fetus has a d, or removal and date, twin etimes the results nostic center for
927777 C Collection D Estimated D Number of Maternal He Increased ri Yes I Cother Opt-Out f Additional	QNatal™ Advanced for         Two 10mL Cell Free         vate:         vate of Delivery (EDE         Fetuses:       One         eight:      ft.         sk due to (Must resp         No      Advanced Mater         Advanced Mater         Abnormal MSS         Abnormal Ultras         Personal or Fam         or subchromosomal         or fetal sex	DNA StreckTubes/ D):/ ]Two □Three □ More than 3 in. Maternal Weight: bond to all): rnal Age sound hily Hx		eks gestation)	Maternal Serum AFI InL RedTop SST InL RedTop SST Birth:/ Cored Date of Delivery (EDD): ined by: Ultrasound L is thnic Origin: African Ar of Fetuses: One Two Patient is an insulin-depended This is a repeat specimen for History of neural tube defect televant Clinical Information: ted Consent for Materna Sermal Serum AFP (MSAFP) is a defects and mental retardation explosion of 95% of fetuses will tube defects (such as spirelevelop completely). e open neural tube defects a defects and mental retardation of 95% of fetuses will tube defects. Such testing ng of a small amount of amini en positive results mean furt and tube defect. Such testing ng of a small amount of amini en positive for no appare or request of your physician, :	P (MSAFP) billection Date 	: / /   al Period (LMP) □ Asian □ Caucasian an 2 How many f rior to pregnancy in: Pereen for open neural aly and 65-80% of fe anencephaly) occur pred with skin may r letected by MSAFP ay be necessary to a repeat MSAFP tes niocentesis). such as: miscalcula of other rare birth de ve results will be giv understand its conte	Maternal W Physical Exa Physical Exa Hispanie etuses? I tube defect stuses with e when the s not be detec screening. determine if t, ultrasound tion of due fects. Som ren to a diag nt, including	eight: Ibs am c
927777 C Collection D Estimated D Number of I Maternal He Increased ri Yes I Collection D Stream and the Number of I Number of I Opt-Out f Additional	QNatal™ Advanced for         Two 10mL Cell Free         vate:         vate of Delivery (EDE         Fetuses:       One         eight:      ft.         sk due to (Must resp         No      Advanced Mater         Advanced Mater         Abnormal MSS         Abnormal Ultras         Personal or Fam         or subchromosomal         or fetal sex	DNA StreckTubes/ D):/ ]Two □Three □ More than 3 in. Maternal Weight: bond to all): rnal Age sound hily Hx		eks gestation)	Maternal Serum AFI InL RedTop SST InR RedTop SST Birth:/ Co Context of Delivery (EDD): ined by: Ultrasound Lined by: Ultrasound Lined by: Ultrasound Internation of Fetuses: One Patient is an insulin-depended This is a repeat specimen for History of neural tube defect televant Clinical Information: Ted Consent for Materna AFP (MSAFP) is. Letection of 95% of fetuses will tube defects and mental retardation of 95% of fetuses will tube defects and mental retardation of encositive results mean furthal tube defect. Such testing ing of a small amount of annii. Engositive results may occun nancy, vaginal bleeding, or that I have read the above of TIONS of Maternal Serum AF with my physician. Signature (required for New	P (MSAFP) billection Date 	:/ /   al Period (LMP) □ Asian □ Caucasian an 2 How many f rior to pregnancy in: reen for open neural aly and 65-80% of fe anencephaly) occur ered with skin may r retected by MSAFP ay be necessary to a repeat MSAFP tes niocentesis). such as: miscalcula of other rare birth de ve results will be giv understand its conte and request that it t	Maternal W Physical Exa Physical Exa Hispanie etuses? I tube defect stuses with e when the s not be detec screening. determine if t, ultrasound tion of due fects. Som ren to a diag nt, including	eight: Ibs am c Other: ts and may lead to open spina bifida. pine and brain do ted. Most other the fetus has a d, or removal and date, twin etimes the results inostic center for of the BENEFITS and d. I have discussed Date
927777 C Collection D Estimated D Number of I Maternal He Increased ri Yes I Cother Opt-Out f Additional	QNatal™ Advanced for         Two 10mL Cell Free         vate:         vate of Delivery (EDE         Fetuses:       One         eight:      ft.         sk due to (Must resp         No      Advanced Mater         Advanced Mater         Abnormal MSS         Abnormal Ultras         Personal or Fam         or subchromosomal         or fetal sex	DNA StreckTubes/ D):/ ]Two □Three □ More than 3 in. Maternal Weight: bond to all): rnal Age sound hily Hx		eks gestation)	Maternal Serum AFI InL RedTop SST InR RedTop SST Birth:/ Co Card Date of Delivery (EDD): ined by: Ultrasound L 's Ethnic Origin: African Ar r of Fetuses: One Two Patient is an insulin-depended This is a repeat specimen for History of neural tube defect televant Clinical Information: red Consent for Materna red Consent for Materna real Serum AFP (MSAFP) is. letection of 95% of fetuses w al tube defects (such as spits) levelop completely. e open neural tube defects and mental retardation of a small amount of aminign of fuction for appare e request of your physician, w.y.p., that I have read the above of TIONS of Maternal Serum AF with my physician. Signature (required for New	P (MSAFP) billection Date 	:/ /   al Period (LMP) □ Asian □ Caucasian an 2 How many f rior to pregnancy in: reen for open neural aly and 65-80% of fe anencephaly) occur ered with skin may r retected by MSAFP ay be necessary to a repeat MSAFP tes niocentesis). such as: miscalcula of other rare birth de ve results will be giv understand its conte and request that it t	Maternal W Physical Exa Physical Exa Hispanie etuses? I tube defect stuses with e when the s not be detec screening. determine if t, ultrasound tion of due fects. Som ren to a diag nt, including	eight: Ibs am c  Other: ts and may lead to open spina bifida. pine and brain do ted. Most other the fetus has a d, or removal and date, twin etimes the results nostic center for g the BENEFITS and d. I have discussed
927777 C Collection D Estimated D Number of I Maternal He Increased ri Yes I Cother Opt-Out f Additional	QNatal™ Advanced for         Two 10mL Cell Free         vate:         vate of Delivery (EDE         Fetuses:       One         eight:      ft.         sk due to (Must resp         No      Advanced Mater         Advanced Mater         Abnormal MSS         Abnormal Ultras         Personal or Fam         or subchromosomal         or fetal sex	DNA StreckTubes/ D):/ ]Two □Three □ More than 3 in. Maternal Weight: bond to all): rnal Age sound hily Hx		eks gestation)	Maternal Serum AFI InL RedTop SST InR RedTop SST Birth:/ Co Context of Delivery (EDD): ined by: Ultrasound Lined by: Ultrasound Lined by: Ultrasound Internation of Fetuses: One Patient is an insulin-depended This is a repeat specimen for History of neural tube defect televant Clinical Information: Ted Consent for Materna AFP (MSAFP) is. Letection of 95% of fetuses will tube defects and mental retardation of 95% of fetuses will tube defects and mental retardation of encositive results mean furthal tube defect. Such testing ing of a small amount of annii. Engositive results may occun nancy, vaginal bleeding, or that I have read the above of TIONS of Maternal Serum AF with my physician. Signature (required for New	P (MSAFP) billection Date 	:/ /   al Period (LMP) □ Asian □ Caucasian an 2 How many f rior to pregnancy in: reen for open neural aly and 65-80% of fe anencephaly) occur ered with skin may r retected by MSAFP ay be necessary to a repeat MSAFP tes niocentesis). such as: miscalcula of other rare birth de ve results will be giv understand its conte and request that it t	Maternal W Physical Exa Physical Exa Hispanie etuses? I tube defect stuses with e when the s not be detec screening. determine if t, ultrasound tion of due fects. Som ren to a diag nt, including	eight: Ibs am c
927777 C Collection D Estimated D Number of Maternal He Increased ri Yes I Cother Opt-Out f Additional	QNatal™ Advanced for         Two 10mL Cell Free         vate:         vate of Delivery (EDE         Fetuses:       One         eight:      ft.         sk due to (Must resp         No      Advanced Mater         Advanced Mater         Abnormal MSS         Abnormal Ultras         Personal or Fam         or subchromosomal         or fetal sex	DNA StreckTubes/ D):/ ]Two □Three □ More than 3 in. Maternal Weight: bond to all): rnal Age sound hily Hx		eks gestation)	Alternal Serum AFI 1 mL RedTop SST 1 mL RedTop SST Birth:/ Co Card Date of Delivery (EDD): ined by:UltrasoundUrasound	P (MSAFP) Diffection Date 	:/ /   al Period (LMP) □ Asian □ Caucasian an 2 How many f rior to pregnancy in: reen for open neural aly and 65-80% of fe anencephaly) occur ered with skin may r retected by MSAFP ay be necessary to a repeat MSAFP tes niocentesis). such as: miscalcula of other rare birth de ve results will be giv understand its conte and request that it t	Maternal W Physical Exa Physical Exa Hispanie etuses? I tube defect stuses with e when the s not be detec screening. determine if t, ultrasound tion of due fects. Som ren to a diag nt, including	eight: Ibs am c

	STAT	SThese offering deemed appro	TO INSURED: SELF ICE CO. NAME	STATE ZIP SPOUSE GROUP # STATE INSURED SOCIAL S r all that app ial studies, mar	
	STAT	S These offering deemed appro	CD Codes (ente	GROUP #	Image: state stat
	STAT	S These offering deemed appro	CD Codes (ente	GROUP #	Image: state stat
	STAT	S These offering deemed appro	CD Codes (ente	GROUP #	Image: state stat
	STAT	R CONSHIP RIMARY INSURAN MEMBER / INSURAN INSURANCE ADDRI CITY EMPLOYER NAME/ S These offering deemed appro	ICE CO. NAME	GROUP #	ZIP CURITY # (if not patient) CURITY # (if not patient)
STATEZIP	STAT	S These offering deemed appro	ESS EMPLOYER # CD Codes (ente gs may require spec	state INSURED SOCIAL S r all that app ial studies, mar	ECURITY # (if not patient)
STATEZIP	STAT	S These offering deemed appro	EMPLOYER #	r all that app	ECURITY # (if not patient)
STATEZIP	STAT	§ These offering deemed appro	CD Codes (ente	r all that app	ECURITY # (if not patient)
STATEZIP	STAT	§ These offering deemed appro	CD Codes (ente	r all that app	, , <u>−</u> , , , , , , , , , , , , , , , , , , ,
STATEZIP		§ These offering deemed appro	gs may require spec	r all that app	
STATEZIP		§ These offering deemed appro	gs may require spec	ial studies, mar	
HIS		deemed appro			kers, or stains as
HIS			opriate for proper ev	and the state of the state of	
HIS			hese additional tests		
	IOLOG	Y REQUEST	Г		
	d non g	YN CYTOLOG	BY TEST OFFERI	NGS §	
ocedure (excision, cone, punch, shave, et	tc.) <b>S</b> p	pecific Anatomic Site	<b>Pre-Op Dx</b> (duration	n, size, impression, etc.,	
		<u>NON-G</u>	INECOLOGIC IIS		<u>HISTORT</u>
		DATE:			
		ACCESSION	NO		
	Affixe +	d Label			+
		PREVIOUS BIOPSY NO	PREVIOUS DATE:	PREVIOUS     DATE:       BIOPSY NO     ACCESSION NO	PREVIOUS     DATE:       BIOPSY NO     ACCESSION NO

### Diagnostic Services



## ICD-10 Common Codes

ICD-10 Code	Diagnoses
A63.8	Other Specified Predominantly Sexually Transmitted Diseases
A64	Unspecified Sexually Transmitted Disease
A69.20	Lyme Disease, Unspecified
B00.9	Herpesviral Infection, Unspecified
B17.10	Acute Hepatitis C Without Hepatic Coma
B18.1	Chronic Viral Hepatitis B Without Delta-Agent
B18.2	Chronic Viral Hepatitis C
B19.20	Unspecified Viral Hepatitis C Without Hepatic Coma
B20	Human Immunodeficiency Virus (HIV) Disease
B34.9	Viral Infection, Unspecified
B35.1	Tinea Unguium
B37.3	Candidiasis Of Vulva And Vagina
B89	Unspecified Parasitic Disease
B96.81	Helicobacter Pylori (H. Pylori) As The Cause Of
D90.01	Diseases Classified Elsewhere
B97.7	Papillomavirus As The Cause Of Diseases Specified Elsewhere
B99.9	Unspecified Infectious Disease
C18.9	Malignant Neoplasm Of Colon, Unspecified
C20	Malignant Neoplasm Of Rectum
C34.90	Malignant Neoplasm Of Unspecified Part Of Unspecified Bronchus Or Lung
C50.419	Malignant Neoplasm Of Upper-Outer Quadrant Of Unspecified Female Breast
C50.911	Malignant Neoplasm Of Unspecified Site Of Right Female Breast
C50.912	Malignant Neoplasm Of Unspecified Site Of Left Female Breast
C50.919	Malignant Neoplasm Of Unspecified Site Of Unspecified Female Breast
C50.919	Malignant Neoplasm Of Unspecified Site Of Unspecified Female Breast
C54.9	Malignant Neoplasm Of Corpus Uteri, Unspecified
C56.1	Malignant Neoplasm Of Right Ovary
C56.2	Malignant Neoplasm Of Left Ovary
C56.9	Malignant Neoplasm Of Unspecified Ovary
C61	Malignant Neoplasm Of Prostate
C67.9	Malignant Neoplasm Of Bladder, Unspecified
C73	Malignant Neoplasm Of Thyroid Gland
C79.51	Secondary Malignant Neoplasm Of Bone
C79.52	Secondary Malignant Neoplasm Of Bone Marrow

ICD-10 Code	Diagnoses
C85.80	Other Specified Types Of Non-Hodgkins
C90.00	Lymphoma, Unspecified Site Multiple Myeloma Not Having Achieved Remissior
C91.10	Chronic Lymphocytic Leukemia Of B-Cell Type Not Having Achieved Remission
C91.11	Chronic Lymphocytic Leukemia Of B-Cell Type In Remission
C91.12	Chronic Lymphocytic Leukemia Of B-Cell Type In Relapse
D12.6	Benign Neoplasm Of Colon, Unspecified
D25.9	Leiomyoma Of Uterus, Unspecified
D47.2	Monoclonal Gammopathy
D48.5	Neoplasm Of Uncertain Behavior Of Skin
D49.2	Neoplasm Of Unspecified Behavior Of Bone, Soft Tissue, And Skin
D50.0	Iron Deficiency Anemia Secondary
D50.8	To Blood Loss (Chronic) Other Iron Deficiency Anemias
D50.9	Iron Deficiency Anemia, Unspecified
	Vitamin B12 Deficiency Anemia Due To
D51.0	Intrinsic Factor Deficiency
D51.1	Vitamin B12 Deficiency Anemia Due To Selective Vitamin B12 Malabsorption With Proteinuria
D51.2	Transcobalamin 2 Deficiency
D51.3	Other Dietary Vitamin B12 Deficiency Anemia
D51.8	Other Vitamin B12 Deficiency Anemia
D51.9	Vitamin B12 Deficiency Anemia, Unspecified
D53.9	Nutritional Anemia, Unspecified
D63.1	Anemia In Chronic Kidney Disease
D63.8	Anemia In Other Chronic Diseases Classified Elsewhere
D64.89	Other Specified Anemias
D64.9	Anemia, Unspecified
D68.318	Other Hemorrhagic Disorder Due To Intrinsic Circulating Anticoagulants, Antibodies, Or Inhibitors
D68.59	Other Primary Thrombophilia
D68.9	Coagulation Defect, Unspecified
D69.6	Thrombocytopenia, Unspecified
D70.9	Neutropenia, Unspecified
D/0.0	
D72.819	Decreased White Blood Cell Count, Unspecified

 $(\mathbf{e})$ 

۲



Diagnoses
Diagnoses
Other Specified Disorders Of White Blood Cells
Other Specified Hypothyroidism
Hypothyroidism, Unspecified
Nontoxic Single Thyroid Nodule
Nontoxic Multinodular Goiter
Nontoxic Goiter, Unspecified
Thyrotoxicosis With Diffuse Goiter Without Thyrotoxic Crisis Or Storm
Thyrotoxicosis, Unspecified Without Thyrotoxic Crisis Or Storm
Autoimmune Thyroiditis
Disorder Of Thyroid, Unspecified
Type 1 Diabetes Mellitus Without Complications
Type 2 Diabetes Mellitus With Diabetic Nephropathy
Type 2 Diabetes Mellitus With Diabetic Chronic Kidney Disease
Type 2 Diabetes Mellitus With Other Diabetic Kidney Complication
Type 2 Diabetes Mellitus With Other Diabetic Neuropathy Unspecified
Type 2 Diabetes Mellitus With Other Diabetic Mononeuropathy
Type 2 Diabetes Mellitus With Other Diabetic Polyneuropathy
Type 2 Diabetes Mellitus With Other Diabetic Autonomic (Poly) Neuropathy
Type 2 Diabetes Mellitus With Other Diabetic Amyotrophy
Type 2 Diabetes Mellitus With Other Diabetic Neurological Complication
Type 2 Diabetes Mellitus With Unspecified Complications
Type 2 Diabetes Mellitus Without Complications
Hypoglycemia, Unspecified
Hyperparathyroidism, Unspecified
Polycystic Ovarian Syndrome
Testicular Hypofunction
Endocrine Disorder, Unspecified
Vitamin B Deficiencies, Unspecified
Vitamin D Deficiency, Unspecified
Vitamin Deficiency, Unspecified

ICD-10 Code	Diagnoses
E66.2	Morbid (Severe) Obesity Due To Alveolar Hypoventilation
E66.3	Overweight
E66.9	Obesity, Unspecified
E73.0	Congenital Lactase Deficiency
E73.1	Secondary Lactase Deficiency
E73.8	Other Lactose Intolerance
E73.9	Lactose Intolerance, Unspecified
E74.31	Sucrose-Isomaltase Deficiency
E74.39	Other Disorders Of Intestinal Carbohydrate Absorption
E78.0	Pure Hypercholesterolemia
E78.1	Pure Hyperglyceridemia
E78.2	Mixed Hyperlipidemia
E78.5	Hyperlipidemia, Unspecified
E78.9	Disorder Of Lipoprotein Metabolism, Unspecified
E83.10	Disorder Of Iron Metabolism, Unspecified
E83.40	Disorders Of Magnesium Metabolism, Unspecified
E83.51	Hypocalcemia
E83.52	Hypercalcemia
E86.0	Dehydration
E87.1	Hypo osmolality And Hyponatremia
E87.5	Hyperkalemia
E87.6	Hypokalemia
E87.8	Other Disorders Of Electrolyte And Fluid Balance, Not Elsewhere Classified
E88.81	Metabolic Syndrome
E89.0	Postprocedural Hypothyroidism
F11.20	Opioid Dependence, Uncomplicated
F17.200	Nicotine Dependence, Unspecified, Uncomplicated
F25.9	Schizoaffective Disorder, Unspecified
F31.9	Bipolar Disorder, Unspecified
F32.9	Major Depressive Disorder, Single Episode, Unspecified
F34.1	Dysthymic Disorder
F41.1	Generalized Anxiety Disorder
F41.9	Anxiety Disorder, Unspecified
F52.21	Male Erectile Disorder
F52.22	Female Sexual Arousal Disorder

۲

 $( \bullet )$ 



ICD-10 Code	Diagnoses
F90.0	Attention Deficit Hyperactivity Disorder,
	Predominantly Inattentive Type Attention-Deficit Hyperactivity Disorder,
F90.9	Unspecified Type
G35	Multiple Sclerosis
G40.909	Epilepsy, Unspecified, Not Intractable,
u40.303	Without Status Epilepticus
G43.909	Migraine, Unspecified, Not Intractable, Without Status Migrainosus
G45.9	Transient Cerebral Ischemic Attack, Unspecified
G47.00	Insomnia, Unspecified
G47.30	Sleep Apnea, Unspecified
G60.9	Hereditary And Idiopathic Neuropathy, Unspecified
G89.29	Other Chronic Pain
110	Essential (Primary) Hypertension
111.9	Hypertensive Heart Disease Without Heart Failure
112.9	Hypertensive Chronic Kidney Disease With Stage I Through Stage 4 Chronic Kidney Disease, Or Unspecified Chronic Kidney Disease
120.9	Angina Pectoris, Unspecified
125.10	Atherosclerotic Heart Disease Of Native Coronary Artery Without Angina Pectoris
125.10	Atherosclerotic Heart Disease Of Native Coronary Artery
125.9	Chronic Ischemic Heart Disease, Unspecified
126.09	Other Pulmonary Embolism With Acute Cor Pulmonale
126.99	Other Pulmonary Embolism Without Acute Cor Pulmonale
134.8	Other Nonrheumatic Mitral Valve Disorders
135.9	Nonrheumatic Aortic Valve Disorder, Unspecified
142.8	Other Cardiomyopathy
148.91	Unspecified Atrial Fibrillation
149.8	Other Specified Cardiac Arrhythmias
149.9	Cardiac Arrhythmia, Unspecified
150.9	Heart Failure, Unspecified
151.9	Heart Disease, Unspecified
163.50	Cerebral Infarction Due To Unspecified Occlusion
•••••	Or Stenosis Of Unspecified Cerebral Artery Occlusion And Stenosis Of Unspecified Carotid
165.29	Artery, Not Resulting In Cerebral Infarction
167.89	Other Cerebrovascular Disease
173.9	Peripheral Vascular Disease, Unspecified

ICD-10 Code	Diagnoses
180.299	Phlebitis And Thrombophlebitis Of Other Deep
	Vessels Of Unspecified Lower Extremities Acute Embolism And Thrombosis Of Unspecified
182.409	Deep Veins Of Unspecified Lower Extremity
182.90	Acute Embolism And Thrombosis Of Unspecified Vein
182.91	Chronic Embolism And Thrombosis Of Unspecified Vein
J00	Acute Nasopharyngitis (Common Cold)
J01.90	Acute Sinusitis, Unspecified
J02.0	Streptococcal Pharyngitis
J02.9	Acute Pharyngitis, Unspecified
J03.90	Acute Tonsillitis, Unspecified
J06.9	Acute Upper Respiratory Infection, Unspecified
J18.9	Pneumonia, Unspecified Organism
J20.9	Acute Bronchitis, Unspecified
J30.1	Allergic Rhinitis Due To Pollen
J30.89	Other Allergic Rhinitis
J30.9	Allergic Rhinitis, Unspecified
J31.0	Chronic Rhinitis
J32.9	Chronic Sinusitis, Unspecified
J44.9	Chronic Obstructive Pulmonary Disease, Unspecified
J45.909	Unspecified Asthma, Uncomplicated
K21.0	Gastro-Esophageal Reflux Disease With Esophagitis
K21.9	Gastro-Esophageal Reflux Disease Without Esophagitis
K29.00	Acute Gastritis Without Bleeding
K29.70	Gastritis, Unspecified Without Bleeding
K29.9	Gastoduodenitis, Unspecified Without Bleeding
K30	Functional Dyspepsia
K31.9	Other Diseases Of Stomach And Duodenum
K50.90	Crohn's Disease, Unspecified, Without Complications
K50.911	Crohn's Disease, Unspecified, With Rectal Bleeding
K50.912	Crohn's Disease, Unspecified, With Intestinal Obstruction
K50.913	Crohn's Disease, Unspecified, With Fistula
K50.914	Crohn's Disease, Unspecified, With Abscess
K50.918	Crohn's Disease, Unspecified, With Other Complications



ICD-10 Code	Diagnoses
K50.919	Crohn's Disease, Unspecified, With Unspecified
	Complications
K51.90	Ulcerative Colitis, Unspecified, Without Complications
K52.9	Noninfective Gastroenteritis And Colitis,
NJ2.3	Unspecified
K57.30	Diverticulosis Of Large Intestine Without Perforation
	Or Abscess Without Bleeding
K58.0	Irritable Bowel Syndrome With Diarrhea
K58.9	Irritable Bowel Syndrome Without Diarrhea
K59.00	Constipation, Unspecified
K62.5	Hemorrhage Of Anus And Rectum
K63.5	Polyp Of Colon
K72.10	Chronic Hepatic Failure Without Coma
K72.11	Chronic Hepatic Failure With Coma
K74.60	Unspecified Cirrhosis Of Liver
K75.9	Inflammatory Liver Disease, Unspecified
K76.0	Fatty (Change Of) Liver, Not Elsewhere Classified
K76.9	Liver Disease, Unspecified
K85.9	Acute Pancreatitis, Unspecified
K92.1	Melena
K92.2	Gastrointestinal Hemorrhage, Unspecified
L02.419	Abscess Of Lower Limb
L02.91	Cutaneous Abscess, Unspecified
L03.119	Cellulitis Of Lower Limb
L03.90	Cellulitis, Unspecified
L08.9	Local Infection Of The Skin And Subcutaneous Tissue, Unspecified
L20.89	Other Atopic Dermatitis
L25.9	Unspecified Contact Dermatitis, Unspecified
LZ3.9	Cause
L30.9	Dermatitis, Unspecified
L40.50	Arthropathic Psoriasis, Unspecified
L40.8	Other Psoriasis
L50.9	Urticaria, Unspecified
L65.9	Nonscarring Hair Loss, Unspecified
L68.0	Hirsutism
L70.8	Other Acne
L72.3	Sebaceous Cyst
L98.9	Disorder Of The Skin And Subcutaneous Tissue, Unspecified

ICD-10	
Code	Diagnoses
M06.4	Inflammatory Polyarthropathy
M06.9	Rheumatoid Arthritis, Unspecified
M10.00	Idiopathic Gout, Unspecified Site
M10.9	Gout, Unspecified
M12.9	Arthropathy, Unspecified
M13.0	Polyarthritis, Unspecified
M15.9	Polyosteoarthritis, Unspecified
M19.90	Unspecified Osteoarthritis, Unspecified Site
M25.50	Pain In Unspecified Joint
M25.519	Pain In Unspecified Shoulder
M25.559	Pain In Unspecified Hip
M25.561	Pain In Right Knee
M25.562	Pain In Left Knee
M25.569	Pain In Unspecified Knee
M25.571	Pain In Right Ankle And Joints Of Right Foot
M25.572	Pain In Left Ankle And Joints Of Left Foot
M25.579	Pain In Unspecified Ankle And Joints Of
M32.9	Unspecified Foot Systemic Lupus Erythematosus, Unspecified
M35.00	Sicca Syndrome, Unspecified
M35.3	Polymyalgia Rheumatica
	Systemic Involvement Of Connective Tissue,
M35.9	Unspecified
M54.2	Cervicalgia
M54.5	Low Back Pain
M54.9	Dorsalgia, Unspecified
M60.9	Myositis
M62.81	Muscle Weakness (Generalized)
M62.838	Other Muscle Spasm
M79.1	Myalgia
M79.609	Pain In Unspecified Limb
M80.00	Age-Related Osteoporosis With Current
	Pathological Fracture, Unspecified Site Age-Related Osteoporosis Without Current
M81.0	Pathological Fracture
M89.9	Disorder Of Bone, Unspecified
M94.9	Disorder Of Cartilage, Unspecified
N17.9	Acute Kidney Failure, Unspecified
N18.1	Chronic Kidney Disease, Stage 1
N18.2	Chronic Kidney Disease, Stage 2 (Mild)



ICD-10 Code	Diagnoses
N18.3	Chronic Kidney Disease, Stage 3 (Moderate)
N18.4	Chronic Kidney Disease, Stage 4 (Severe)
N18.9	Chronic Kidney Disease, Unspecified
N19	Unspecified Kidney Failure
N20.0	Calculus Of Kidney
N25.81	Secondary Hyperparathyroidism Of Renal Origin
N28.9	Disorder Of Kidney And Ureter, Unspecified
N30.00	Acute Cystitis Without Hematuria
N30.01	Acute Cystitis With Hematuria
N30.90	Cystitis, Unspecified Without Hematuria
N30.91	Cystitis, Unspecified With Hematuria
N36.9	Urethral Disorder
N39.0	Urinary Tract Infection, Site Not Specified
N39.9	Urinary System Disorder
N40.0	Enlarged Prostate Without Lower Urinary Tract Symptoms (LUTS)
N40.1	Enlarged Prostate With Lower Urinary Tract
N41.9	Inflammatory Disease Of Prostate, Unspecified
N42.9	Disorder Of Prostate, Unspecified
N52.9	Male Erectile Dysfunction, Unspecified
N72	Inflammatory Disease Of Cervix Uteri
N76.0	Acute Vaginitis
N76.89	Other Specified Inflammation Of Vagina And Vulva
N83.20	Unspecified Ovarian Cyst
N83.29	Other Ovarian Cyst
N87.0	Mild Cervical Dysplasia
N89.8	Other Specified Noninflammatory Disorders Of Vagina
N91.2	Amenorrhea, Unspecified
N92.0	Excessive And Frequent Menstruation With Regular Cycle
N92.1	Excessive And Frequent Menstruation Without Regular Cycle
N92.1	Excessive And Frequent Menstruation With Irregular Cycle
N92.6	Irregular Menstruation, Unspecified
N94.6	Dysmenorrhea, Unspecified
N94.89	Other Specified Conditions Associated With Female Genital Organs And Menstrual Cycle
N94.9	Unspecified Condition Associated With Female Genital Organs And Menstrual Cycle

ICD-10 Code	Diagnoses
N94.9	Unspecified Condition Associated With Female
	Genital Organs And Menstrual Cycle
N95.0	Postmenopausal Bleeding
N95.1	Menopausal And Female Climacteric States
N95.2	Postmenopausal Atrophic Vaginitis
N95.9	Unspecified Menopausal And Perimenopausal Disorder
N97.9	Female Infertility, Unspecified
002.1	Missed Abortion
009.891	Supervision Of Other High-Risk Pregnancies, First Trimester
009.892	Supervision Of Other High-Risk Pregnancies, Second Trimester
009.893	Supervision Of Other High-Risk Pregnancies,
009.093	Third Trimester
009.899	Supervision Of Other High-Risk Pregnancies,
	Unspecified Trimester Supervision Of High-Risk Pregnancy, Unspecified,
009.90	Unspecified Trimester
009.91	Supervision Of High-Risk Pregnancy,
009.91	Unspecified, First Trimester
009.92	Supervision Of High-Risk Pregnancy, Unspecified, Second Trimester
	Supervision Of Pregnancy, Unspecified,
009.93	Third Trimester
020.0	Threatened Abortion
099.810	Abnormal Glucose Complicating Pregnancy
P59.9	Neonatal Jaundice, Unspecified
R00.0	Tachycardia, Unspecified
R00.2	Palpitations
	Elevated Blood Pressure Reading,
R03.0	Without Diagnosis Of Hypertension
R05	Cough
R06.02	Shortness Of Breath
R06.89	Other Abnormalities Of Breathing
R07.89	Other Chest Pain
R07.9	Chest Pain, Unspecified
R10.11	Right Upper Quadrant Pain
R10.13	Epigastric Pain
R10.31	Right Lower Quadrant Pain
R10.32	Left Lower Quadrant Pain
R10.84	Generalized Abdominal Pain
R10.84	Unspecified Abdominal Pain
1110.9	unspecifieu Abuummat Palli



ICD-10	
Code	Diagnoses
R11.0	Nausea
R11.10	Vomiting, Unspecified
R11.2	Nausea With Vomiting, Unspecified
R14.0	Abdominal Distention (Gaseous)
R14.1	Gas Pain
R14.2	Eructation
R14.3	Flatulence
R17	Unspecified Jaundice
R19.7	Diarrhea, Unspecified
R19.8	Other Specified Symptoms And Signs Involving
	The Digestive System And Abdomen
R20.0	Anesthesia Of Skin
R20.1	Hypoesthesia Of Skin
R20.2	Paresthesia Of Skin
R20.3	Hyperesthesia
R20.8	Other Disturbances Of Skin Sensation
R20.9	Unspecified Disturbances Of Skin Sensation
R21	Rash And Other Nonspecific Skin Eruption
R25.2	Cramp And Spasm
R30.0	Dysuria
R31.0	Gross Hematuria
R31.2	Other Microscopic Hematuria
R31.9	Hematuria, Unspecified
R32	Unspecified Urinary Incontinence
R35.0	Frequency Of Micturition
R35.1	Nocturia
R35.8	Other Polyuria
R39.15	Urgency Of Urination
R41.3	Other Amnesia
R42	Dizziness And Giddiness
R50.9	Fever, Unspecified
R51	Headache
R53.81	Other Malaise
R53.82	Chronic Fatigue, Unspecified
R53.83	Other Fatigue
R55	Syncope And Collapse
R56.9	Unspecified Convulsions
R59.9	Enlarged Lymph Nodes, Unspecified
•••••	

ICD-10	Diagnoses
Code	
R60.9	Edema, Unspecified
R63.4	Abnormal Weight Loss
R63.5	Abnormal Weight Gain
R68.82	Decreased Libido
R68.89	Other General Symptoms And Signs
R73.01	Impaired Fasting Glucose
R73.02	Impaired Glucose Tolerance (Oral)
R73.09	Other Abnormal Glucose
R73.9	Hyperglycemia, Unspecified
R74.0	Nonspecific Elevation Of Levels Of Transaminase And Lactic Acid Dehydrogenase (LDH)
R74.8	Abnormal Levels Of Other Serum Enzymes
R76.9	Abnormal Immunological Finding In Serum, Unspecified
R79.89	Other Specified Abnormal Findings Of Blood Chemistry
R79.9	Abnormal Finding Of Blood Chemistry, Unspecified
R80.9	Proteinuria, Unspecified
R82.99	Other Abnormal Findings In Urine
R87.610	Atypical Squamous Cells Of Undetermined Significance On Cytologic Smear Of Cervix (ASC- US)
R87.611	Atypical Squamous Cells Cannot Exclude High Grade Squamous Intraepithelial Lesion On Cytologic Smear Of Cervix (ASC-H)
R87.612	Low Grade Squamous Intraepithelial Lesion On Cytologic Smear Of Cervix (LGSIL)
R87.619	Unspecified Abnormal Cytological Findings In Specimens From Cervix Uteri
R87.810	Cervical High-Risk Human Papillomavirus (HPV) DNA Test Positive
R89.4	Abnormal Immunological Finding In Specimens From Other Organs, Systems, And Tissues
R94.31	Abnormal Electrocardiogram (ECG) (EKG)
R94.5	Abnormal Results Of Liver Function Studies
R94.6	Abnormal Results Of Thyroid Function Studies
R97.2	Elevated Prostate Specific Antigen (PSA)
T78.40XA	Allergy, Unspecified, Initial Encounter
T78.40XD	Allergy, Unspecified, Subsequent Encounter
T78.40XS	Allergy, Unspecified, Sequela
T88.7XXA	Unspecified Adverse Effect Of Drug Or Medicament, Initial Encounter



ICD-10 Code	Diagnoses
T88.7XXA	Unspecified Adverse Effect Of Drug Or
	Medicament, Sequela
T88.7XXD	Unspecified Adverse Effect Of Drug Or Medicament, Subsequent Encounter
Z00.00	Encounter For General Adult Medical Examination Without Abnormal Findings
Z00.129	Encounter For Routine Child Health Examination Without Abnormal Findings
Z01.419	Encounter For Gynecological Examination (General) (Routine) Without Abnormal Findings
Z01.810	Encounter For Preprocedural Cardiovascular Examination
Z01.818	Encounter For Other Preprocedural Examination
Z02.0	Encounter Examination For Admission To Educational Institution
Z02.1	Encounter For Pre-Employment Examination
Z02.2	Encounter For Examination For Admission To Residential Institution
Z02.3	Encounter For Examination For Recruitment To Armed Forces
Z02.4	Encounter For Examination For Driving License
Z02.5	Encounter For Examination For Participation In Sport
Z02.6	Encounter For Examination For Insurance Purposes
Z02.71	Encounter For Disability Determination
Z02.79	Encounter For Issue Of Other Medical Certificate
Z02.81	Encounter For Paternity Testing
Z02.82	Encounter For Adoption Services
Z02.83	Encounter For Blood-Alcohol And Blood-Drug Test
Z02.89	Encounter For Other Administrative Examinations
Z08	Encounter For Follow-Up Examination After Completed Treatment For Malignant Neoplasm
Z09	Encounter For Follow-Up Examination After Completed Treatment For Conditions Other Than Malignant Neoplasm
Z11.3	Encounter For Screening For Infections With A Predominantly Sexual Mode Of Transmission
Z11.51	Encounter For Screening For Human Papillomavirus (HPV)
Z11.59	Encounter For Screening For Other Viral Diseases
Z11.8	Encounter For Screening For Other Infectious And Parasitic Diseases
Z11.9	Encounter For Screening For Infectious And Parasitic Diseases, Unspecified
Z12.11	Encounter For Screening For Malignant Neoplasm Of Colon

Z12.12 Z12.4 Z12.5 Z12.72 Z13.0 Z13.1 Z13.21 Z13.220 Z13.228 Z13.29 Z13.6	Encounter For Screening For Malignant Neoplasm Of Rectum Encounter For Screening For Malignant Neoplasm Of Cervix Encounter For Screening For Malignant Neoplasm Of Prostate Encounter For Screening For Malignant Neoplasm Of Vagina Encounter For Screening For Diseases Of The Blood And Blood-Forming Organs And Certain Disorders Involving The Immune Mechanism Encounter For Screening For Diabetes Mellitus Encounter For Screening For Nutritional Disorders Encounter For Screening For Lipoid Disorders Encounter For Screening For Other Metabolic Disorders Encounter For Screening For Other Suspected Endocrine Disorder Encounter For Screening For Other Suspected Endocrine Disorder
Z12.4 Z12.5 Z12.72 Z13.0 Z13.1 Z13.21 Z13.220 Z13.228 Z13.29 Z13.6	Of Cervix Encounter For Screening For Malignant Neoplasm Of Prostate Encounter For Screening For Malignant Neoplasm Of Vagina Encounter For Screening For Diseases Of The Blood And Blood-Forming Organs And Certain Disorders Involving The Immune Mechanism Encounter For Screening For Diabetes Mellitus Encounter For Screening For Nutritional Disorders Encounter For Screening For Lipoid Disorders Encounter For Screening For Other Metabolic Disorders Encounter For Screening For Other Suspected Encounter For Screening For Other Suspected Endocrine Disorder Encounter For Screening For Cardiovascular
Z12.5 Z12.72 Z13.0 Z13.1 Z13.21 Z13.220 Z13.228 Z13.29 Z13.6	Of Prostate Encounter For Screening For Malignant Neoplasm Of Vagina Encounter For Screening For Diseases Of The Blood And Blood-Forming Organs And Certain Disorders Involving The Immune Mechanism Encounter For Screening For Diabetes Mellitus Encounter For Screening For Nutritional Disorders Encounter For Screening For Lipoid Disorders Encounter For Screening For Other Metabolic Disorders Encounter For Screening For Other Suspected Encounter For Screening For Other Suspected Endocrine Disorder Encounter For Screening For Cardiovascular
Z12.72 Z13.0 Z13.1 Z13.21 Z13.220 Z13.228 Z13.29 Z13.6	Of Vagina Encounter For Screening For Diseases Of The Blood And Blood-Forming Organs And Certain Disorders Involving The Immune Mechanism Encounter For Screening For Diabetes Mellitus Encounter For Screening For Nutritional Disorders Encounter For Screening For Lipoid Disorders Encounter For Screening For Other Metabolic Disorders Encounter For Screening For Other Suspected Endocrine Disorder Encounter For Screening For Other Suspected Endocrine Disorder Encounter For Screening For Cardiovascular
Z13.0 Z13.1 Z13.21 Z13.220 Z13.228 Z13.29 Z13.6	Encounter For Screening For Diseases Of The Blood And Blood-Forming Organs And Certain Disorders Involving The Immune Mechanism Encounter For Screening For Diabetes Mellitus Encounter For Screening For Nutritional Disorders Encounter For Screening For Lipoid Disorders Encounter For Screening For Other Metabolic Disorders Encounter For Screening For Other Suspected Endocrine Disorder Encounter For Screening For Other Suspected Endocrine Disorder
Z13.21 Z13.220 Z13.228 Z13.29 Z13.6	Encounter For Screening For Nutritional Disorders Encounter For Screening For Lipoid Disorders Encounter For Screening For Other Metabolic Disorders Encounter For Screening For Other Suspected Endocrine Disorder Encounter For Screening For Cardiovascular
Z13.220 Z13.228 Z13.29 Z13.6	Encounter For Screening For Lipoid Disorders Encounter For Screening For Other Metabolic Disorders Encounter For Screening For Other Suspected Endocrine Disorder Encounter For Screening For Cardiovascular
Z13.228 Z13.29 Z13.6	Encounter For Screening For Other Metabolic Disorders Encounter For Screening For Other Suspected Endocrine Disorder Encounter For Screening For Cardiovascular
Z13.228 Z13.29 Z13.6	Disorders Encounter For Screening For Other Suspected Endocrine Disorder Encounter For Screening For Cardiovascular
Z13.29 Z13.6	Endocrine Disorder Encounter For Screening For Cardiovascular
213.0	
712.89	Disorders
∠13.00	Encounter For Screening For Disorder Due To Exposure To Contaminants
Z13.89	Encounter For Screening For Other Disorder
Z13.9	Encounter For Screening, Unspecified
Z20.2	Contact With And (Suspected) Exposure To Infections With A Predominantly Sexual Mode Of Transmission
	Contact With And (Suspected) Exposure To Other Viral Communicable Diseases
720.9	Contact With And (Suspected) Exposure To Unspecified Communicable Disease
Z30.09	Encounter For Other General Counseling And Advice On Contraception
	Encounter For Pregnancy Test, Result Unknown
	Encounter For Pregnancy Test, Result Positive
• • • • • • • • • • • • • • • • • • •	Pregnant State, Incidental
734 00	Encounter For Supervision Of Normal First Pregnancy, Unspecified Trimester
734.80	Encounter For Supervision Of Other Normal Pregnancy, Unspecified Trimester
	Encounter For Antenatal Screening Of Mother
• • • • • • • • • • • • • • • • • • •	Encounter For Routine Postpartum Follow-Up
	Encounter For Antineoplastic Chemotherapy
	Encounter For Therapeutic Drug Level Monitoring
	Tobacco Use



ICD-10 Code	Diagnoses
Z72.51	High-Risk Heterosexual Behavior
Z72.52	High-Risk Homosexual Behavior
Z72.53	High-Risk Bisexual Behavior
Z77.011	Contact With And (Suspected) Exposure To Lead
Z77.21	Contact With And (Suspected) Exposure To Potentially Hazardous Body Fluids
Z79.01	Long-Term (Current) Use Of Anticoagulants

ICD-10 Code	Diagnoses
Z79.899	Other Long-Term (Current) Drug Therapy
Z82.49	Family History Of Ischemic Heart Disease And Other Diseases Of The Circulatory System
Z83.3	Family History Of Diabetes Mellitus
Z94.0	Kidney Transplant Status
Z94.4	Liver Transplant Status
Z95.2	Presence Of Prosthetic Heart Valve

\* The CPT codes provided are based on AMA guidelines and are for informational purposes only. CPT coding is the sole responsibility of the billing party. Please direct any questions regarding coding to the payer being billed.

This list is intended to assist ordering physicians in providing ICD-10 Diagnosis Codes as required by Medicare and other Insurers. It includes the most commonly found out-patient diagnoses (generally without complications), but is not complete.

This list was compiled from the ICD-10-CM 2015, as well as the Medicare Regulations and Manuals issued or authorized by the Centers for Medicaid and Medicare Services. An ICD-10-CM book should be used as a complete reference. The ultimate responsibility for correct coding belongs to the ordering physician.

#### QuestDiagnostics.com

Quest, Quest Diagnostics, any associated logos, and all associated Quest Diagnostics registered or unregistered trademarks are the property of Quest Diagnostics. All third party marks - ® and ™ - are the property of their respective owners. © 2015 Quest Diagnostics Incorporated. All rights reserved. MI3862 10/2015



DIAGNOSTIC LABORATORY OF OKLAHOMA.

### DLO Patient Service Centers 800.891.2917 • dlolab.com

#### ADA\*

701 Better Now Plaza M - Th: 7AM-4PM Fri: 7AM-3PM Fax: 580.310.0948

#### **ARDMORE\***

107 N. Commerce St. M-Th: 7AM-4PM Fri: 7AM-3PM Fax: 580.223.3265

#### **BROKEN ARROW \***

2008 W. Houston St. M-F: 7AM-4PM Fax: 539.367.3734

#### **CLINTON\***

812 W. Gary Blvd. M-Th: 7AM-12:30 PM & 1-4PM Fri: 7AM -12PM Fax: 580.323.1448

#### **DEL CITY\***

4801 SE 15th St., Suite 310 M-F: 8 AM-12:30 PM & 1:30-5PM Fax: 405.702.9440

#### DUNCAN\*

3075 Brookwood Ave., Suite A M-Th: 7AM-3PM Fri: 7AM-1PM Fax: 580.470.8880

#### DURANT

East \* 1706 Delivery Ln., Suite 200 M-Th: 8AM-5PM Fri: 8AM-1PM Fax: 580.931.9979

#### West\*

1028 Criswell Dr., Suite 106 M-Th: 7AM-12PM & 1-4PM Fri: 7AM-3PM Fax: 580.931.9716

#### EDMOND

Edmond Markplace\* 3325 S. Boulevard., Suite 145 M-F: 6:30AM-5PM Sat: 9AM-12PM Fax: 405.359.1038

INTEGRIS HEALTH EDMOND EAST\* 4833 Integris Pkwy., Suite 125 M-F: 8AM-5PM Fax: 405.657.3942

INTEGRIS HEALTH EDMOND WES**T**\* 4509 Integris Pkwy., Suite 125 M-Th: 7:30AM-5:30PM Fri: 7:30AM-5PM Fax: 405.657.3897

#### ELK CITY\*

1925 W. 3rd St., Suite 2 M - Th: 7AM-12:30PM & 1-3:30PM Fri: 7AM-12PM Fax: 580.225.2218

#### ENID

Medical Plaza\* 620 S. Madison, Suite 101 M - Th: 7:30AM-5PM Fri: 7:30AM-3PM Fax: 580.548.1492

GROVE\* 601 E. 13th St., Suite D M-F: 7:30AM-5:00PM Sat: 8:00AM-10:00AM Fax: 918.786.9358

#### **IDABEL\***

1425 E. Lincoln Rd., Suite A5 M-Th: 7:30AM-12PM & 1-5PM Fri:7:30AM-12PM Sat: 8AM-10 AM Fax:580.286.5588

#### JENKS\*

607 E. Main St. M-F: 7AM-12:45PM & 1:45-4PM Fax: 918.299.2180

#### LAWTON

Southwest\* 1401 SW Parkridge Blvd., Suite C Mon-7AM-4:30PM T-Th: 6:30AM-4:30PM Fri: 6:30AM-4PM Fax: 580.248.8870

Wolf Creek\* 4411 W. Gore, Suite B8 M-Th: 8AM-5PM Fri: 8AM-3PM Fax: 580.248.1877

#### MCALESTER\*

1500 N. Strong Blvd. M-Th: 7AM-12PM & 1-4PM Fri: 7AM-3PM Fax:918.302.3895

#### MIAMI\*

310 2nd Ave. SW, Suite 100 M - F: 7AM-4:30PM Fax: 918.542.6748

#### **MIDWEST CITY\***

MiddlePointe 9060 Harmony Dr., Suite C M - F: 6AM-4PM Sat: 9AM-12PM Fax: 405.737.1575 DLO provides Oklahomans the best patient access of any lab provider in the state

#### MOORE\*

1401 SW 34th St., Suite 310 M - F: 8AM-5PM Fax: 405.676.8109

#### **MUSKOGEE\***

3316 W. Okmulgee Ave. M-F: 7AM-1PM & 1:30-3:30PM Fax: 918.682.4117

MUSTANG\* 1001 E. State Highway 152, Suite 109 M - F: 7AM-4PM Fax: 405.256.6728

#### NORMAN

Norman North\* 3421 24th Avenue NW, Suite 109 M - F: 7AM - 4PM Sat: 9AM-12PM Fax: 405.321.1416

Physicians & Surgeons Building\* 900 N. Porter Ave., Suite 109 M-F : 6:30AM-4PM Fax: 405.360.5912

#### **OKLAHOMA CITY**

Council Crossing\* 9417 N. Council Rd., Suite 210 M - F: 8AM-12:30PM & 1:30-5PM Fax:405.470.2932

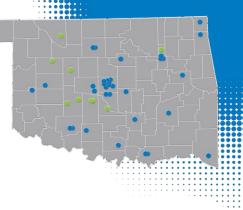
South Walker\* 525 SW 80th St., Suite 101 M - F: 7AM-4PM Sat: 9AM-12PM Fax: 405.632.9048

Gaillardia 13921 N. Meridian Ave., Suite 201 M-Th: 8AM-5PM Fri: 7AM-4PM Fax: 405.242.2796

Hefner Pointe 11101 Hefner Pointe Dr., Suite 208 M-Th: 7AM-5PM Fri: 7AM-4PM Fax: 405.252.4277

INTEGRIS Baptist Medical Center, Building A\* 3435 NW 56th St., Suite 100 M-Th: 7AM-5PM Fri: 7AM-4 PM Fax:405.945.4241

INTEGRIS Baptist Medical Center, Building C 3400 NW Expressway, Suite 120 M-F: 7AM-4PM Fax: 405.945.4431



INTEGRIS Baptist Medical Center, Building D\* 3366 NW Expressway, Suite 150 M-F: 6AM-5PM Sat: 7AM-12PM Fax:405.945.4837

INTEGRIS Baptist Medical Center Portland Ave 5401 N. Portland Ave., Suite 110 M-F: 7:30AM-5PM Fax: 405.839.3462

INTEGRIS Memorial West - Cancer Institute 5915 W. Memorial Rd., Suite 301 M - F: 7:30AM-5PM Fax: 405.470.6026

INTEGRIS Baptist Medical Center Portland Ave 5401 N. Portland Ave., Suite 110 M - F: 7:30AM-5PM Fax: 405.839.3462

INTEGRIS Memorial West - Cancer Institute 5915 W. Memorial Rd., Suite 301 M - F: 7:30AM-5PM Fax: 405.470.6026

INTEGRIS Southwest Medical Plaza\* 4221 S. Western Ave., Suite 4030 M-Th: 6:30AM-5PM Fri: 6:30AM-4PM Fax: 405.632.0365

McBride Hospital\* 9600 N. Broadway Ext., Suite 2142 M-Th: 7:30AM-6PM Fri: 7:30AM-5PM Fax: 405.286.3455

Northwest Medical Center 3330 NW 56th St., Suite 510 M-Th: 7:30 AM-4:30 PM Fax: 405.552.0111

Quailbrook\* 13901 McAuley Blvd., Suite 103 M-Th: 8AM-4PM Fri: 7:30AM-4PM Fax: 405.748.8233

#### **PONCA CITY\***

401 Fairview Ave. M-F: 7:00AM-12:00PM; 1:00-4:00PM Fax: 580.762.3276

DLO Patient Service Centers accept electronic, paper, or questhealth.com<sup>™</sup> requisitions. Hours of operation are subject to change. For the most current location hours, visit dlolab.com/locations or contact DLO Customer Service Center at 800.891.2917.

\* Indicates employer-directed drug screen collection site. Screening hours are **M-F, one hour after open to one** hour before close.



#### SHAWNEE\*

**Bison Crossings** 3954 N. Kickapoo Ave., Suite 4 M-Th: 7AM-4PM Fri: 7:00AM-3:00PM Fax: 405.878.4561

#### STILLWATER\*

819 S. Pine St. M-F: 7-11 AM & 12-4 PM Fax: 405.624.0436

#### TULSA

DIAGNOSTIC LABORATORY OF OKLAHOMA.

Hillcrest South\* 8803 S. 101St East Ave. Suite 375 M-F: 7:30 AM-1PM & 2-4:30PM Fax: 918.459.9287

Utica\* 1145 S. Utica Ave., Suite 16 M-F: 7AM-12:30 PM &1:30-4PM Fax: 918.294.5397

#### WOODWARD\*

1611 Main Street, Suite 204 M-F: 8:00 AM-12:00PM; 1:00-5:00PM Fax: 580.254.0147

#### YUKON\*

1607 Professional Cir. M-F: 6:30 AM-4:30 PM Fax: 405.354.3220

### **DLO Contracted Draw Sites**

#### ALTUS

Reed Chiropractic Clinic 1204 N. Grady St. M-Th: 9AM-2PM

#### **ANADARKO**

RuralWellness Inc. 1002 E. Central Blvd. M-F: 8AM-5PM

#### **CHICKASHA**

Grady Memorial Hospital Five Oaks Medical Clinic 2200 W Jowa Ave M-F: 8AM-5PM

**CareFirst Wellness Associates** 2222 W. Iowa Ave. M-F: 7:45AM-5PM

**CLEVELAND Cleveland Area Hospital** 1401 W. Pawnee St. M-F: 8AM-5PM

PURCELL

Purcell Municipal Hospital 2301 N 9<sup>th</sup> Ave. M-F: 8AM-5PM

DLO Contracted Draw Sites only accept paper requisitions from healthcare providers only and cannot perform Quest Health™ testing.

### Preparing for your Patient Service Center (PSC) visit, lab results and billing:

- While appointments aren't required, you do have the ability to make an appointment by visiting dlolab.com/locations and click the "Make an Appointment" link on the PSC you plan to use. Keep in mind, DLO PSCs are busiest early in the morning.
- Test results will be delivered directly to your physician and through MyQuest™, DLO's online patient portal. To learn more about MyQuest and to create an account, visit dlolab.com/myquest. If you wish to have a copy sent directly to you, call DLO Client Services at 800-891-2917 option #2 and ask for a Request for Access Form or contact your healthcare provider.
- Most test results are reported to your ordering healthcare provider and MyQuest within 24 hours, although certain tests can take several days to weeks.
- Test costs vary by several factors including insurance coverage, age, and your health care provider's agreement with DLO. For billing questions, contact us at 800-891-2917.
- DLO files all insurance claims to the payer. Some insurance plans may result in a patient bill. Visit dlolab.com/insurance for a complete list of preferred and in-network health plans accepted by DLO. For any questions, contact us at 800-891-2917.

#### What happens when you get your blood tested:

A blood test is a very simple procedure. Usually you do not need to prepare for your blood test. However, for some tests, you might need to stop eating or drinking beforehand. You might also need to stop taking medication. Be sure to contact your healthcare provider about requirements for your specific test. Here are the steps in a blood test:

- You are pricked with a small needle, usually on your arm. .
- A sample of your blood goes into a specimen tube.
- The laboratory examines your blood using special instruments.
- The laboratory sends the test results to MyQuest and your healthcare provider so they can explain the test results to you.

### 800.891.2917 • dlolab.com



# **DLO Insurance/Payer List**

DLO will file all insurance claims to the contracted payers shown below. If you have any questions regarding DLO's participation with a specific product or health plan, contact us at (405) 608-6100 or (800) 891-2917, option 5, or contact your health plan provider. Other insurance plans not listed may be considered as out-of-network resulting in a patient bill. Please be aware this list is subject to change. For the most up-to-date list please visit **dlolab.com/insurance**.

• Oklahoma Complete Health

• WellCare of Oklahoma

### Preferred Provider for Select Private Health Plans

- Aetna (All plans and products)
- . Aliera America's Choice Provider Network .
- Central States Team Care Cigna (All plans and products)
- . • Coventry Health Care

Centene

- GEHA (Government Employee Health Assoc.)
- HealthPass USA

HealthPass USA

Hooray Health

Horizon BCBS

MDVIP

HealthSmart Preferred Care

Medical Mutual of Ohio

Humana (All Plans and Products)

Medica Harmony (via Healthcare Highways)

Medica Quest <sup>®</sup>(administered by first Health)

- Humana (All Plans and Products)
- QuestSelect (Formerly Lab Card®) •
- United Healthcare (All plans and products)

### Key Employer and Health Care Relationships

Costco Home Depot MinuteClinic

National Rural Electric Cooperative Association (NRECA)

United Airlines

### Health Plans, Health Products and Other Payers

Access HealthNet Aetna (All plans and products) Aliera America's Choice Provider Network American Choice ACO AMSUHC (American Medical Security) Beech Street (A Multiplan Network) BlueCross BlueShield of Oklahoma (BCBSOK)

- Blue Advantage PPO<sup>SM</sup>
- Blue Card BlueCross BlueShield
- Blue Choice PPO<sup>SM</sup> •
- Blue Cross Group Medicare Advantage (PPO)<sup>SM</sup> .
- Blue Cross Group Medicare Advantage HMO
- Blue Cross Medicare Advantage Dual Care Plus . (HMO SNP)
- Blue Cross Medicare Advantage Flex PPO<sup>SM</sup>
- Blue Cross Medicare Advantage HMO .
- Blue Cross Medicare Advantage PPO
- Blue High Performance Network<sup>SM</sup> •
- Blue High Performance Network with Tier  $^{\rm SM}$ .
- BlueLincs HMO
- BlueOptions HSA<sup>SM</sup> •
- BlueOptions PPO<sup>SM</sup> •
- BlueOptions Select PPO<sup>SM</sup> •
- Blue Plan65 Select •
- Blue Preferred Care PPO •
- Blue Preferred PPO .
- Blue Traditional<sup>8</sup> .
- . Caring Program
- Federal Employee Program (FEP) •
- HSA Blue
- MyBlue SM .
- NativeBlue SM •
- Preferred Care Blue SM .

#### CapRock

CapStar PPO (administered by CapRock TPA) Care ImprovementPlus

#### State and Federal Government Program Provider

Medicaid/SoonerCare Managed Medicaid Medicare Traditional (Oklahoma) Medicare Railroad Medicare TRICARE East TRICARE West Patient-Centered Community Care Veterans Choice Program (VA/VHA)

Supplement Insurance

• (Medigap) e.g. AARP

800.891.2917 · dlolab.com

DLO Go Kit 10/2023

- MSLA (Medical Support Los Angeles) MultiPlan (All Groups) Mutual Assurance Administrators National Association of Letter Carriers (NALC) OSMA Health (formerly PLICO) Physician Partners ACO Preferred CommunityChoice PPO Private HealthCare System (PHCS) Providence Health Plan Pyramid Life Insurance QuestSelect (Formerly Lab Card<sup>®</sup>) SAMBA Health Plans Secure Horizons Sterling Life Insurance Company (Medicare Supplement) Stillwater Collaborative Care Teddy Health United Healthcare (All plans and products) Urgent Care Travel Employees Group and Insurance Board) Web TPA WellNet Yale University Health Services
- Central States Team Care CHAMPVA (Civilian Health and Medical Program of Department of Veteran Affairs) ChoiceCare (Humana) Cigna (All plans and products) Cigna-HealthSpring Clover ACO CommunityCare HMO (excludes St. Francis, ValuMed St. John and OMNI Networks) Community Care HMO State Employees Community Care Life and Health Insurance Connect Health CoreCivic Coventry Health Care Emblem Health FedMed First Health Corp Health System Frates Benefit Administratiors GEHA (Government Employee Health Assoc.) Generations Health GlobalHealth Health Choice (aka Oklahoma State and Education

• WellCare Health Insurance Co. of Oklahoma

Healthcare Highways (formerly Oklahoma Health Network)